

Version 4 / March 2022

Page 1 of 91

APPROVED BY

DESISLAVA GEORGIEVA HEAD OF MANAGING AUTHORITY

Project Implementation Manual

Second Call for Proposals No 2014TC16I5CB006 - 2018 – 2

Stanka Dimitrova	Head of INTERREG-IPA CBC Programmes Department	
Desislava Petkova	Head of Legislation and Irregularities Department	(signature)
	Head of Organisational Development and Publicity Department	(signature)
Krasimira Stoyanova - Peykova	Head of Financial Management and Control Department	(signature)
Viktor Stoyanov	Head of FLC Unit	(signature)



Version 4 / March 2022

Table of Contents

List of Acronyms	3
Contact Details:	4
1. Introduction	5
2. Institutional framework	5
3. Initial activities and project setting up	6
4. Public procurement	11
5. State aid and de minimis provisions	39
6. Reporting	41
7. Financial Management of the project	46
8. Modification of Subsidy contact	68
9. Monitoring and audit of the project	77
10. Information and publicity	79
11. Project Closure	85
List of Annexes:	88



Version 4 / March 2022

Page 3 of 91

LIST OF ACRONYMS

AA	Audit Authority	
AF	Application Form	
CBC		
	Cross-border cooperation	
CVE	Certificate for Validation of Expenditures	
EC	European Commission	
ETC	European Territorial Cooperation	
FPPR	Final Project Progress Report	
FLC	First Level Control	
IPA	Instrument for Pre-Accession Assistance	
JMC	Joint Monitoring Committee	
JS	Joint Secretariat	
LP	Lead Partner	
MA	Managing Authority	
Mol	Memorandum on Implementation	
MRDPW	Ministry of Regional Development and Public Works of Bulgaria	
NA	National Authority	
OJEU	Official Journal of the European Union	
ΡΑ	Partnership Agreement	
PIM	Project Implementation Manual	
PP	Project partner	
PPP	Project Procurement Plan	
PPR	Project Progress Report	
PRAG	Practical Guide on Contract Procedures for EU External Actions	
SC	Subsidy Contract	
SEA	Sector for European affairs of Republic of North Macedonia	
ТА	Technical Assistance	
ToR	Terms of Reference	
VAT	Value Added Tax	



Version 4 / March 2022

Page 4 of 91

CONTACT DETAILS:

Managing Authority

Ministry of Regional Development and Public Works of the Republic of Bulgaria, Territorial Cooperation Management Directorate

Address: 9 Stefan Karadzha Str., 1000 Sofia, Bulgaria http://www.mrrb.government.bg/

INTERREG-IPA CBC Programmes

Contact:Margarita VelchevaTel.+359 2 9405 375E-mail:MVelcheva@mrrb.government.bg

Legislation and Irregularity Department

Contact: Desislava Petkova

Tel. +359 2 9405 588

E-mail: D.Petkova@mrrb.government.bg

Financial management and control Department

Contact:Krasimira Stoyanova-PeykovaTel.+359 2 9405 578E-mail:KStoyanova@mrrb.government.bg

National Authority

Ministry of Local Self-Government of Republic of North Macedonia

Address: 54 "Sv. Kiril Metodiy Str., Skopje 1000, Republic of North Macedonia Telephone/fax: +389 (0)2 3253 920 http://www.mls.gov.mk/

Joint Secretariat - main office

Address:	7 Marin Drinov Str., 2500 Kyustendil, Bulgaria
Fax:	+359 78 55 11 85
E-mail:	jtsipakyustendil@gmail.com
Contact:	Nikolay Dochev, Head of the JS
Tel.	+359 78 58 01 01
E-mail:	<u>NDochev@mrrb.government.bg</u>
Contact:	Toni Jakimovski, Communication officer
Tel.	+359 78 55 11 85
E-mail:	<u>TJakimovski@mrrb.government.bg</u>
Contact:	Emiliya Stoyanova, Project management expert
Tel.	+359 78 52 00 68
E-mail:	EMStoyanova@mrrb.government.bg



Version 4 / March 2022

Page 5 of 91

Contact:	Nikolay Spasov, Project management expert
Tel.	+359 78 52 00 73
E-mail:	NSpasov@mrrb.government.bg
Contact:	Miglena Gerginova, Project management expert
Tel.	+359 78 55 11 83
E-mail:	MGerginova@mrrb.government.bg
Contact:	Galya Georgieva, Investment and Monitoring Expert
Tel.	+359 78 52 00 01
E-mail:	galya.georgieva@mrrb.government.bg

Joint Secretariat - branch office

Address:	Army House (City Park) Strumica, 2400 NN Blagoja Muceto street fl.2
	Strumica, Republic of North Macedonia
Fax:	+389 (0)34 330 331
e-mail:	jtsipakyustendil@gmail.com
Contact:	Irena Babamova-Stoycheva, Project Management Expert
Tel.	+389 34 330 331
E-mail:	<u>irenababamova@gmail.com</u>
Contact:	Tanja Tasheva-Palifrova, Project Management Expert
Tel.	+389 34 330 331
E-mail:	tanjatashevapalifrova@gmail.com

1. Introduction

The purpose of the Project Implementation Manual (PIM) is **to provide detailed guidance to Lead Partners and Project Partners** of the approved projects **within the 2nd Call for Proposals** under the Interreg-IPA CBC Programme between Republic of Bulgaria and Republic of North Macedonia (herewith referred as Programme) in terms of reporting obligations, public procurement procedures, payments, publicity measures, etc.

The PIM and its annexes can be amended during the project implementation period. Any amendment of the PIM will be announced at the Programme's web site and the newest version will be uploaded.

The Lead Partners should ensure that the project is implemented according to the actual version of the PIM and the latest versions of Annexes are used.

In case of specific problems related to particular operations, the Joint Secretariat and the Managing Authority should be contacted for advice.

2. Institutional framework

Version 4 / March 2022

Page 6 of 91

The Territorial Cooperation Management Directorate, appointed as the **Managing Authority (MA)** for the Programme, is a part of the specialized administration at the Ministry of Regional Development and Public Works of the Republic of Bulgaria.

Ministry of Local Self-Government of Republic of North Macedonia, as the **National Authority (NA)**, cooperates in the joint programming, management and implementation of the Programme and provides assistance to the Managing Authority, Certifying Authority and Audit Authority in their respective duties.

The **Joint Secretariat (JS)** of the Programme assists the MA / NA and the Joint Monitoring Committee of the Programme in carrying out their respective duties. The JS takes part in all phases of the programme's lifecycle - launching of Call for proposals, evaluation and contracting of the approved projects, monitoring and control of the subsidy contracts, etc.

The main offce of the JS is located in Kyustendil, Republic of Bulgaria, and the branch office - in Strumitsa, Republic of North Macedonia.

The **Joint Monitoring Committee (JMC)** consists of representatives appointed by the partnering countries, according to the partnership principle. Representatives of the European Commission, the Certifying Authority and the Audit Authority or other relevant bodies participate in the work of the JMC in advisory capacity.

The **Certifying Authority (CA)** of the Programme is the "National Fund" Directorate at the Ministry of Finance of the Republic of Bulgaria.

The **Audit Authority (AA)** for the Programme is the "Audit of European Union Funds" Executive Agency at the Minister of Finance of the Republic of Bulgaria, and is assisted by a Group of Auditors. The Group of auditors is chaired by the AA and comprises equal number representatives of each country participating in the Programme.

3. Initial activities and project setting up

Formal project implementation starts once the Subsidy Contract is signed. The project implementation period starts on the day following the date the Subsidy Contract enters into force (the date of registration in the administrative system of the MA).

Example: If the Subsidy contract is registered on 22.05.2019 (Contract No RD-02-xx-xxx/22.05.2019), the first day of project implementation should be the day after - 23.05.2019.

The first phase of project implementation is tremendously important since it may influence the whole implementation process - delays incurred in this phase may be difficult to be caught up later.

3.1. Project management staff and internal control system

The appointment of the project staff is to be carried out by all project partners as soon as the project starts. The proper appointment of the project team members is sole responsibility of the project partners, and should be carried out in accordance with the applicable European and national legislation. According to COMMISSION DELEGATED REGULATION (EU) No 481/2014 expenditure on staff costs shall consist of gross employment costs of staff employed by the beneficiary in one of

Page 7 of 91

the following ways:

- (a) full time;
- (b) part-time with a fixed percentage of time worked per month;
- (c) part-time with a flexible number of hours worked per month; or
- (d) on an hourly basis.

Within 10 days from the beginning of the project implementation period the Lead Partner has to send to the Joint Secretariat:

- Declarations in free format signed by the legal representative of each project partner that the necessary and qualified project staff for the successful implementation of the project activities will be kept.
- Copy of an administrative order or a letter for nomination of the project team members by each project partner with a short description of tasks.

Two options for reimbursement of staff costs are possible:

Flat rate up to 10% of direct costs for investment projects and up to 15% of direct costs for soft projects. The flat rate is eligible option only for project partners, where all team members will be engaged in full time under the project. In any other cases, the eligible option is real costs;

After appointment/establishment of the project management team and submission of the above mentioned documents, it is not necessary to provide any other documents as employment/work contract / order, time sheets or proofs of payment of salaries. An administrative order/a letter for nomination of the project team members shall be provided to the FLController/MA/Auditors on request.

Real cost basis, depending on the assignment (full-time, part-time, contracted on an hourly basis) to work on the project.

In each case, the employment documents shall contain clear information on the assignment to the project, role/position within the project and relevant tasks, including the period of the contract and hours of involvement within the project.

• Full-time:

The project team member dedicates 100% of his/her working time to the project. This full-time engagement for the whole duration of the project should be clearly stated in the employment document (Labor contract, Job description, Administrative order providing information on responsibilities related to the project (for all partners) including Decision of appointment of the project team (for Macedonian partners). In this case, time sheets are not required. Please, note that fixing daily hours in the employment document is not considered a part-time assignments with a fixed percentage of time worked per month.

• Part-time assignments with a fixed percentage of time worked per month:

Version 4 / March 2022

Page 8 of 91

The percentage (%) of time to be worked for the duration of the project should be fixed in the employment document (Labor contract/second Labor contract or addendum to the labor contract; job description; administrative order; other relevant contract according to Macedonian law) by the employer for each project staff member. In this case, time sheets are not required.

Please, note that fixing daily hours in the employment document is not considered a part-time assignments with a fixed percentage of time worked per month.

• Part-time assignments with a flexible number of hours worked per month:

The maximum number of working hours per month for the whole duration of the project should be fixed in the employment document (Labor contract/second Labor contract or addendum to the labor contract, job description (for all partners); administrative order; other relevant contract according to Macedonian law) by the employer for each project staff member. Timeheets (Annex 17) which cover 100% actual working time of staff member and providing information on the actual number of working hours under the project are necessary, in order to prove the actual work under the project. Time sheets should be prepared monthly.

• Part time assignment on an hourly basis:

The project team member is contracted on an hourly basis and dedicates a certain number of hours to work on the project. The maximum number of working hours for the whole duration of the project should be indicated in the employment document (Labor contract/second Labor contract or addendum to the labor contract, job description (for all partners); administrative order; other relevant contract according to Macedonian law). Time sheets (Annex 17) which cover 100% of actual working time of staff member should be prepared monthly (if actual work under the project is carried out).

The Beneficiaries should organize the project workflow in the best possible way in order for each step of the project implementation to be clear and forseeable. Thus, the internal management rules should be adopted by the partners, stressing up the principle of good management.

The project time schedule should be developed in detail and structure/s for project implementation should be defined. Clear distribution of the tasks, responsibilities and deadlines between the project partners is strongly recommendable in order to ensure smooth project implementation. If there is a need for amendment of the subsidy contract, contact the JS (please refer to section 8 of this Manual).

3.2. Advance payment

After the Subsidy Contract is signed, the Lead partner (LP) may request advance payment at the rate of 10 % or 20 % of the total contract amount. The percentage of the advance payment depends on the type of the project - "investment" or "soft measures" project. In order to receive an advance payment, the LP must send a request for an advance payment not later than 45 days after the Contract enters into force (see section 7.3 "Submission of Request for payment").

3.3. Procurement plan

Version 4 / March 2022

Page 9 of 91

The LP has the obligation after signing of the Subsidy Contract to collect information about the procurement procedures to be carried out by all PPs and to summarize the information in the Project Procurement Plan (PPP) (*Annex2*), to be filled in in the Beneficiary portal, and in ways described in the User Manual BP (Annex15).

In the process of preparation of the PPP, the LP should take into consideration the following documents:

- Chapter 3, Title VII, Part I of Regulation (EU, Euratom) 2018/1046 and Chapter III of Annex I of the same regulation;
- Practical Guide to Contract Procedures for EU External Actions (PRAG);
- "<u>Procurement procedures</u>" section of this Manual, as well as Annex 15 User manual for the Beneficiary portal.

Project partners are advised to consult the preparation of the PPP with the JS.

The LP has an obligation to prepare and submit to the JS a PPP within 10 working days after the Subsidy Contract enters into force. The plan has to be filled in and sent to the JS through the Beneficiary portal.

Except for requirements related to procurement rules for European Union External Actions, in the process of preparation of the Procurement plan and implementation of procurement procedures the partners should respect the following:

- In case Project partner intends to award two or more contracts to one and the same company/expert (in case of single tender procedure), they shall be combined as one procedure. In case during the project implementation Project partner decides to award two or more contracts to one and the same company/expert (in case of single tender procedure), amendment of the PPP should be requested to combine them as one procedure.
- In case Project partner implements simultaneously more than one project under the Instrument for Pre-accession Assistance, i.e. other contracts will be awarded under the provisions for EU external actions, they are obliged to plan and implement the respective tender procedures so that the applicable procurement rules and thresholds to be respected. Failure to comply with this obligation on the part of the beneficiary is linked to an irregularity.

All expenditures which could be grouped together in procurement procedures (according to PRAG), because of similarity of their nature, should be included in the Procurement plan. Expenditures under BL 1, 2 and budget sublines 3.2, and all expenditures below the minimal threshold for single tender, which could not be grouped together with other similar expenditures, could be done without procurement procedures. There is no need to include the expenditures which will be treated as expenses not to be procured (others) in the Procurement plan.

JS is responsible for reviewing and approval of the individual Project's Procurement Plans. The JS may return for corrections the PPP to the LP in case of identified mistake or inadequate information. The LP has to provide revised version of the PPP up to 3 working days after receiving of the comments. The deadline for approval of the respective PPP by JS starts running again on the date the required information is received. Within 5 working days after receiving the PPP the JS shall review and comment or approve the submitted plan.

After approval of the Project Procurement Plan, the JS will notify the LP with an Approval letter via Beneficiary portal.

NB! The Beneficiary can proceed with the preparation and launching of the procurement procedures only after the PPP has been approved by the JS.

If there is a necessity for amendment of the PPP, the LP has to consult the JS in advance.

JS / MA / NA are not going to provide ex-ante control on the preparation and launching of procurement procedures. The projects partners bear the whole responsibility for the implementation of the procurement procedures in conformity with the Programme rules, their project and the Practical Guide on Contract Procedures for EU External Actions

3.4. Initial monitoring visit / meeting

In order to receive a realistic view of the readiness of the project teams for implementations of their projects, the JS performs initial on-the-spot visits or meetings in the JS office. The initial visit / meeting will be held within 3 (three) months after signature of the Subsidy contract.

During the initial monitoring visit / meeting following issues have to be checked and discussed with the project team:

- **Beneficiary capacity and resources** the JS expert checks whether the project team is aware of the terms and conditions of the contract readiness for the tender procedures, visualization requirements, reporting, etc. whether there are sufficient resources for the project implementation as well as financial resources.
- Project management and coordination the purpose of the check is to ascertain the level of management skills of the Project manager and LP's team for implementation of CBC projects, to assess if the LP is aware of it's role and to assess the partnership relations between the PPs. The JS experts check whether the roles and responsibilities between the PPs are clearly defined, whether the coordination/communication between the PPs is good and whether the PPs has enforced common monitoring and evaluation rules/ reporting system in support of smooth project management. During the visit/meeting the documents for appointment of the project team will be checked as well.
- **Record keeping** the purpose of the check is to verify that project documentation is kept separately from other documentation, in a properly filed and organized project dossier containing all relevant documents, providing sufficient information on the project activities.
- **Time schedule and progress of activities** the purpose of the check is to verify the progress of the project activities in comparison with project time schedule and if the implemented activities correspond to these in the subsidy contract. The JS experts will check the project progress and the measures undertaken by the PPs concering the planned services, supplies and construction works.
- **Public procurement** the purpose of the check is to verify that the public procurement procedures are implemented in accordance with the approved Project Procurement Plan and the specified types of procedures, deadlines, maximum available budgets, etc.



Page 11 of 91

Information and publicity - The purpose of the check is to verify whether the information and publicity activities are carried out in accordance with subsidy contract and whether the programme Communication and Visibility rules are properly respected.

4. Public procurement

The descriptions given below cover procedures for service, supply and works contracts in relation to procurement procedures as a part of project implementation activities of the Subsidy Contract. They are based on Art. 45 (1) of Implementing Regulation (EU) No 447/2014, Chapter 3, Title VII, Part I of Regulation (EU, Euratom) 2018/1046 and Chapter 3 of Annex I of the same regulation, as well as on the rules used already in the field of external aid/actions.

Therefore this section of the PIM is based on existing procedures described in the "Practical Guide on Contract Procedures for EU External Actions" (PRAG), available at the web page: http://ec.europa.eu/europeaid/prag/.

During the project implementation PRAG may be amended. In case of substantial changes in the rules and procedures of PRAG, the MA will reflect the relevant changes in the PIM. Nevertheless, the Beneficiaries have the obligation to keep a close watch on the latest version of PRAG and to apply the current procedures and annexes.

NB!

In case of modification of PRAG rules/annexes, the procedures launched before the new version was officially published shall be procured and contracted following the previous version of the Guide.

The basic principle governing the awarding of the contracts is competitive tendering. The purpose is twofold:

- to ensure the transparency of operations, proportionality, equal treatment and nondiscrimination; and
- to obtain the desired quality of services, supplies or works at the best possible price.

There are several different procurement procedures, each allowing for a different degree of competition. The basic principles, types of procedures and rules apply to the procurement of all project partners.

In the event of failure to comply with the procurement rules, expenditure relating to the operations in question is not eligible for EU financing or might be subject to irregularity proceedings.

In order to facilitate efficient management and control of the procurement process carried-out by the Beneficiaries under the Programme, the MA requires the Beneficiaries to duly prepare and submit for approval the Project Procurement Plan immediately upon signing of the Subsidy Contracts (see section 3.3 "Procurement Plan").

4.1. Basic rules

> Nationality (Annex A2a of PRAG)

Participation in the award of procurement procedures, for the benefit of third parties, is open to all natural persons who are nationals of, and legal persons who are effectively established in, one of the following eligible countries/ territories / Beneficiaries:

- EU Member States;

- Beneficiaries listed in the Annex I of the IPA II;
- Contracting parties to the Agreement on the European Economic Area;
- Partner countries and territories covered by ENI Instrument;
- Countries for which the Commission has adopted a decision approving the request for reciprocal access to external assistance.

How to verify compliance with the nationality rules?

- The nationality of experts and other natural persons employed or legally contracted does not have to follow the nationality rules. Therefore, experts recruited or otherwise legally contracted by an eligible contractor/sub-contractor, may be of any nationality.
- For the purpose of verifying compliance with the nationality rules, the tender dossier require the following from candidates and tenderers:
 - ✓ natural persons must state the country of which they are nationals;
 - ✓ legal persons must state the country in which they are established and provide evidence of such establishment by presenting the documents required under that country's law.

If the contracting authority (or evaluation committee) suspects that a candidate, tenderer or applicant does not comply with the nationality rules, it must ask the candidate/tenderer/applicant to provide evidence demonstrating actual compliance with the applicable rules.

To demonstrate their actual compliance with the 'establishment' criterion, legal persons have to demonstrate that: the legal person is established under the law of an eligible State, and its real seat is within an eligible State. 'Real seat' must be understood as the place where its managing board and central administration, or its principal place of business, are located.

The decision on whether or not candidates/tenderers/applicants are eligible is taken by the Contracting authority (usually on the basis of the information and evidence provided during the evaluation).

> Origin of goods

NB!

All goods to be delivered under a supply contract and all materials, goods and components part of a works contract, financed under an EU instrument, must originate from an eligible country (please see above). The term 'origin' is defined in the Commission Regulation (EU) No 1063/2010 of 18 November 2010 amending Regulation (EEC) No 2454/93 laying down provisions for the implementation of Council Regulation (EEC) No 2913/92 establishing the Community Customs Code.

The country of origin is not necessarily the country from which the goods were shipped and supplied.

Two basic concepts are used to determine the origin of goods:

- the concept of "wholly obtained" products (when only one country is involved in the production);
- the concept of products having undergone a "last substantial transformation" (when two or more countries are involved in the production).

NB! Goods purchased for use during the execution of the contract (such as machinery for testing and installing the goods supplied, equipment used for construction activities, computers used by a service contractor to draft a study) are not subject to the rule of origin.

The Contracting Authority may decide to apply the rule of origin with provision for full untying, meaning that all products (goods, materials, components) can be of any origin (full untying) if their value is below the threshold of EUR 100 000. The amount of any ancillary works and services is not taken into account. Where the procurement is divided into lots, the rule applies per lot (only applicable to lots of less than EUR 100 000).

In case of works contracts that involve multiple purchases, the EUR 100 000 threshold applies by type of supply. Where the contract takes the form of a lump sum price, the breakdown of the lump sum price must be used to verify the EUR 100 000 threshold by type of supply.

When the rule of origin is applied with provision for full untying and the overall value of supplied products (goods, materials, components) is below the above threshold, no documents proving the origin are necessary.

Example: For procurement of three vehicles, with a total value of 90,000 EUR (30,000 EUR each), no document proving the origin is necessary, if full untying is stated in the Contract notice / Additional information about the Contract Notice. In case the total value for three vehicles was 120,000 EUR (40,000 EUR each), then no full untying is applicable and adequate documentation for proving the origin is necessary (certificates of origin).

NB!

In order to apply the rule of origin with provision for full untying, the Contracting Authority should clearly state this in the Contract notice / Additional information about the Contract Notice or in case of single tender – in the Instructions to tenderers.

How to verify compliance with the origin rules?

If the procured goods should be from an eligible country, when submitting its tender (under supply procurement procedure), the tenderer must state expressly that all the supplied products (goods, materials, components) meet the requirements concerning origin and must state the country(ies) of origin. When tendering for systems comprising more than one item, the origin of each item in the system must be specified. The tenderer may be requested to provide documents supporting the stated origin.

PROJECT IMPLEMENTATION MANUAL

Version 4 / March 2022

Page 14 of 91

NB! The declaration of origin must be submitted at the latest during implementation of the contract when the certificate of provisional acceptance is requested. Failing this, the contracting authority will not make any further payment to the contractor. Declaration of origin must be issued by the competent authorities (usually the Chamber of Commerce) and comply with the international agreements of which that country is a signatory.

> Grounds for exclusion

The exclusion criteria aim at excluding from receiving European Union funds or participating in grant or procurement procedures the entities or persons found in specific exclusion situations (also called 'exclusion grounds').

The contracting authority must reject from a given award procedure a candidate, tenderer or applicant who:

a) is in one of the exclusion situations established under Section 2.6.10.1.1. of PRAG;

b) has misrepresented the information required by the contracting authority as a condition for participating in the procedure or has failed to supply that information;

c) was previously involved in the preparation of procurement documents used in the award procedure where this entails a breach of the principle of equality of treatment, including distortion of competition that cannot be remedied otherwise.

All candidates, tenderers and applicants should declare the circumstances related to these criteria in relevant annexes, parts of the tendering documentation, or through documentary evidence, when specifically requested.

For more details, please refer to point 2.6.10 as well as 2.5.4 to 2.5.7. of the PRAG.

> Visibility

All Beneficiaries and contractors, managing EU funds, must ensure the visibility of EU financing. The visibility requirements and guidelines are provided in the Communication and Visibility Manual for EU External Actions, published at:

https://ec.europa.eu/europeaid/sites/devco/files/communication-visibility-requirements-2018_en.pdf.

All of these requirements are explained and illustrated with practical examples, included in the Programme's Communication and Visibility Guidelines (Annex 10 of the PIM).

> Other essential points

"Irregularity" means any breach of Union law, or of national law relating to its application, resulting from an act or omission by an economic operator involved in the implementation of the ESI Funds, which has, or would have, the effect of prejudicing the budget of the Union by charging an unjustified item of expenditure to the budget of the Union.

Fraud shall consist of any intentional act or omission relating to:

Page 15 of 91

- the use or presentation of false, incorrect or incomplete statements or documents, which has as its effect the misappropriation or wrongful retention of funds from the general budget of the European Communities or budgets managed by, or on behalf of, the European Communities;
- 2. non-disclosure of information in violation of a specific obligation, with the same effect;
- 3. the misapplication of such funds for purposes other than those for which they were originally granted.

Conflicts of interest;

A conflict of interest occurs when the impartial and objective exercise of the functions of the contracting authority, or observance of the principles of competition, non-discrimination against or equality of treatment of candidates, tenderers, applicants and contractors, is compromised for reasons involving family, emotional life, political or national affinity, economic interest or any other shared interest with a Beneficiary of EU-funded programmes. A conflict of interest may arise where, for instance, a member of the evaluation committee or someone in the contracting authority or others involved in the procedure grant themselves, or others, unjustified direct or indirect advantages by influencing the outcome, or allow an expert or company to obtain information leading to an unfair advantage in subsequent or related procedures.

For instance, any firm or expert involved in preparing a project (e.g. drafting the terms of reference) must, as a rule, be excluded from being awarded a services contract that are based on those preparations, unless they can prove to the contracting authority that their initial involvement does not constitute unfair competition.

Candidates/tenderers/applicants that have a conflict of interest in relation to a particular contract are excluded from this contract award. The grounds for exclusion must be considered case by case. Any automatic exclusion deprives the candidate/tenderer/applicant of the right to present supporting evidence which might remove all suspicion of a conflict of interest.

	Where a conflict of interest might occur with regard to on-going contracts,	
NB!	measures must be adopted to prevent or to resolve such a conflict, including	
	cancelling the contract if necessary.	

4.2. Type of contracts

Service contracts

IPA contracts in the context of EU External aid include specific support in form of studies or technical assistance.

Study contracts include studies for identification and preparation of projects, feasibility studies, economic and market studies, technical studies, evaluations and audits.

Technical assistance contracts are used where a service provider is called on to play advisory role, to manage or supervise a project, or to provide the experts specified in the contract.

Generally a service contract may be concluded in two different ways:

Page 16 of 91

- **Global price** where specified outputs are defined. The service will be paid on the basis of the delivery of the specified outputs. Examples for the global price contracts are service contracts for studies, evaluations, audits, organization of events such as conferences, trainings, etc. Global price always specify the output, i.e. the consultant must provide a given product.
- Fee-based where the output is unpredictable, or where the workload to achieve the specified output is impossible to quantify in advance. Therefore it is economically more advantageous to pay the services on the basis of time actually worked. The examples for fee-based contracts are the service contracts for Project supervision, Resident Technical assistance, Facilitation in a multi-stakeholder process (depending of the complexity of the environment), etc.

> Supply contracts

Supply contracts cover the purchase, leasing, rental or hire purchase, with or without option to buy, of products. A contract for the supply of products and incidentally, for sitting and installation shall be considered a supply contract. Generally, this includes supply of vehicles, IT equipment, furniture, audio visual equipment, promotional materials, etc.

Specific provisions and challenges in purchasing supplies depend on the type and scope of equipment.

> Works Contracts

Works contracts cover either the execution, of works or a work related activities, such as:

- Building site preparation;
- Building of complete constructions or parts thereof; civil engineering;
- Building installation;
- Building completion;
- Renting of construction and demolition equipment.

The notion 'works' includes the outcome of building or civil engineering works taken as a whole that is sufficient of itself to fulfill an economic or technical function.

4.3. Procurement procedures

> Which procurement procedure to apply?

In the definition of the type of procurement procedure, the following key elements are particularly important:

- **Financial thresholds** the financial thresholds define which procedure needs to be applied.
- Procedure depending on the size of the contract different procedures are applied.
- Use of standard format of documents in order to enable comparison and control on the implementation of the public procurement, the PRAG provides a number of standardized documents, covering every step in the procedure. <u>They are obligatory for use by all</u>



Version 4 / March 2022

Page 17 of 91

Beneficiaries, in order to simplify and unify tender dossiers under the Programme. The standardized documents are considered to provide sufficient basis for preparation of tender documentation in compliance to the rules and procedures of the PRAG.

- **Evaluation procedure** - evaluation procedure largely depends on the type of contract. In some cases, the price is the exclusive selection criteria and in other cases the selection is based on the combination of price and technical quality of offers.

Regardless of which procedure is used, the Beneficiaries must ensure that all the basic principles are respected (please including eligibility, exclusion and selection criteria).

Note that procedures must not be split artificially to circumvent the procurement NB! thresholds. Services / supplies / works of the same / similar nature should be included in one procurement procedure.

Example: In general, elaboration of web sites and web portals; supply of computer equipment and computer software; repairs and construction works; etc.).

> Thresholds for public procurement procedures

S	3	≥ € 300,000	<€ 300,000 but > € 20,000		
SVIC	International restricted or open tender procedure		- Framework contract		≤ € 20,000
open tender procedure		open tender procedure	- Simplified procedure		Single tender
	_	≥ € 300,000	< € 300,000 but ≥ €	< € 100,000 but > € 20,000	
SUPPLIES		International restricted or open tender procedure	100,000 Local open tender	Simplified procedure	A payment may be made
<u></u>	5		procedure		against invoice
		≥€ 5,000,000	< € 5,000,000 but ≥ €	< € 300,000 but > € 20,000	without prior acceptance
WORKS		 International open tender procedure or International restricted tender procedure 	300,000 Local open tender procedure	Simplified procedure	of a tender if the expenditure is ≤ 2 500 €

The thresholds for public procurement procedures can be summarized as follows:

For more practical advice regarding public procurement, based on tested practices and sound financial management, please refer to Annex 14.2 of the PIM.



NB!

PROJECT IMPLEMENTATION MANUAL

Version 4 / March 2022

Page 18 of 91

EXPENDITURES ≤ EUR 2 500,00

For all type of expenditures (service, supply and works), a payment may be made against invoice without prior acceptance of a tender if the expenditure is \leq EUR 2 500,00.

This concerns only expenditures with amount less or equal to EUR 2 500,00, which cannot be merged with other similar expenditures. However, when the complexity or duration of the service/supply/works requires it, Beneficiaries are recommended to conclude simplified service/supply/works contracts with Terms of reference (ToR) / Technical specification (TS). The annexes for single tender procedures are apllicable in such cases.

SINGLE TENDER

Under the single tender procedure, the Beneficiary (in its role of Contracting Authority) invites candidate/s to submit an offer (or more than one). The Contracting Authority checks whether the offers correspond to the requirements (Terms of references) in case of services, or whether they are technically compliant to the specifications, in case of supply and works tenders.

Even though one offer is formally enough the Beneficiary, i.e. Contracting Authority should prepare a detailed justification of the choice of contractor and to include it in the Negotiation report.. Moreover, the Beneficiary **has the obligation to strictly observe the principle of best value for money** and to take all necessary measures (e.g. internet research of prices, comparison between similar contracts, etc.).

Publication: No publication is required.

Submission of tenders: The tenderer/s is/are normally given 15 days for submission of offers.

Tender dossier:

		Due to the fact, that there are no detailed tender dossiers for single tenders in the PRAG (with the exception of single tender procedure for service), the Joint Secretariat adapted simplified dossiers recommended to be used by the
I		Beneficiaries. If the complexity and specifics of the tender require it, the
I	NB!	beneficiaries may include additional annexes or adjustments to the proposed
I		tender dossiers.
I		In order to ensure high level of competition, beneficiaries could invite more than
I		one tenderer. In such case, the respective PRAG tender dossier for Simplified
I		procedure (simplified tender dossier where applicable) is to be used.

The Beneficiary in its role of Contracting Authority shall prepare tender dossier, containing:

Single tender dossier for service:

In case of single tender procedures for services one of two possible scenarios could be followed:

1. One tenderer invited:

Version 4 / March 2022

Page 19 of 91

Based on the complexity, amount and the nature of the tender, the Beneficiary may choose to invite ONLY ONE TENDERER under a single tender procedure. In this case, the simplified dossiers adapted by the Joint Secretariat and available with the most recent version of the PIM (Annex 14.1.1) could be used.

2. More than one tenderer invited:

Interreg - IPA CBC

0

In case the Beneficiary, i.e. the Contracting Authority, decides to invite MORE THAN ONE TENDERER/ PUBLISHES THE TENDER DOSSIER, the respective PRAG tender dossier for Simplified procedure (simplified tender dossier – b8o) is to be used.

Templates for single tender procedures for service (minimal set of documents recommended)			
One tenderer invited		More than one tenderer invited	
Templates: PIM + P	RAG	Templates: PRAG	
	Tende	er dossier	
Invitation to Tender	PRAG, Annex b8o4_invit_simp_en.doc	Invitation to Tender	PRAG, Annex b8o4_invit_simp_ neg en.doc
Instructions to tenderers	PIM, Annex 14.1.1.1	Instructions to Tenderers	PRAG, Annex b8o5_itt_simp_ neg en.doc
tenderers		Contract notice	PRAG, Annex B8o3 Contract notice
Draft contract	PIM, Annex 14.1.1.3	Terms of Reference	PRAG, Annex B8e Draft contract: Terms of reference Fee-based (Annex II) or B8f Draft contract: Terms of reference Global (Annex II)
		Organisation and Methodology (to be submitted by the tenderer using the template provided)	PRAG, Annex B8g Draft contract: Organisation & methodology (Annex III)
		Key experts (including templates for the summary list of key experts and their CVs) (For contracts requiring key experts)	PRAG, Annex B8h Draft contract: List and CVs of key experts (Annex IV)
		Budget (to be submitted by the tenderer as the Financial offer using the template provided)	PRAG, Annex B8i1 Budget for a global-price contract or B8i2 Budget breakdown for a fee-based contract

Interreg - IPA CBC

PROJECT IMPLEMENTATION MANUAL

Version 4 / March 2022

Page 20 of 91

		Administrative Compliance Grid Evaluation grid	PRAG, Annex b8o1_admingrid_simp_en .doc PRAG, Annex B8m1 Evaluation grid (fee- based) or B8m2 Evaluation grid (global price)
		honour on exclusion and selection criteria List of Entities Invited to Submit a Tender	PRAG, Annex A14aDeclaration of honour on exclusion and selection criteria PRAG, Annex b8o6_list_simp_en.doc
		Tender Submission Form Declaration of	PRAG, Annex b8o7_tenderform_simp_ neg en.doc
		Draft Contract General Conditions for service contracts	PRAG, Annex b8o2_contract_simp_ neg en. doc PRAG, Annex B8d Draft contract : General conditions (Annex I)
Tender submission form	PIM, Annex 14.1.1.2	Service Contract Notice	PRAG, Annex b8o3_contractnotice_simp _ neg en. doc
		Expenditure verification: Terms of Reference and Report of Factual Findings (to be deleted for global price contracts)	PRAG, Annex B8k Draft contract: Expenditure verification: Terms of Reference and Report of factual Findings (Annex VII)
		Forms and other supporting documents	PRAG, Annexes: B8j1 Bank account notification form B8j2 Financial guarantee template B8j3 Legal Entity File (individual) B8j4 Legal Entity File (private companies) B8j5 Legal Entity File (public bodies)

Single tender for supply*:

Templates for single tender procedures for supply (minimal set of documents recommended)	
Instructions to tenderers PIM, Annex 14.1.2	
Tender submission form PIM, Annex 14.1.2	



Version 4 / March 2022

Page 21 of 91

Supply contract (draft)

PIM, Annex 14.1.2

Single tender for works*:

Templates for single tender procedures for works (minimal set of documents recommended)	
Instructions to tenderers PIM, Annex 14.1.3	
Tender submission form	PIM, Annex 14.1.3
Works contract (draft)	PIM, Annex 14.1.3

*For single tenters for supply and works the tender dossiers in PIM will be used in both procedures with one tenderer invited or procedure with more than one tenderer invited. In any case, an official letter for Invitation to Tender is sent.

Additionally, Declaration of honour on exclusion and selection criteria (Annex A14a of PRAG) should be included in the tender dossier for Single tender (service, supply or works). For procurement contracts with a value of EUR 15 000 or less, the contracting authority may refrain from requiring a declaration depending on its risk assessment.

Selection process on the basis of single tender procedure

The selection process for single tender contracts is by definition not about comparison of different tenders, rather than assessment whether the received tender is **in line with basic technical requirements** as described in the tender dossier.

Single tender procedure evaluation is based on p. 2.6.8 of the PRAG.

Establishment of Evaluation committee is not required in case of single tender procedures. The Beneficiary shall describe the selection process in Annex A10b of the PRAG for all type of contracts, explaining the manner in which the participant(s) in the negotiations were identified and the price was established, and the grounds for the award decision. The Contracting Authority must follow the negotiation steps shown in the negotiation report template and ensure that basic principles relating to procurement procedures such as checking compliance with eligibility rules (nationality rules), capacity to carry out the contract and exclusion criteria are duly applied.

All documents, proving the declared circumstances by the tenderer should be requested and attached to the Annex A10b, in order to support the final decision of the Beneficiary. The additional documents should be requested at latest at the evaluation stage and before signature of the contract.

In case of single tender procedures for services one of two possible scenarios could be followed:

1. One tenderer invited:

The assessment of the tender should be carried out under the template for Negotiation report for single tenders, annex A10b of the PRAG. Following this scenario, the assessment procedure serves only for confirming the administrative and technical compliance of the tender to the requirements, set out in the Instruction to tenderers.

2. More than one tenderer invited:

Version 4 / March 2022

Page 22 of 91

The Contracting Authority has to evaluate all tenders according to the "best value for money" award criterion, by establishing best price-quality ratio, and weighing technical quality against price on an 80/20 basis. This evaluation must also be documented in the Negotiation Report for single tenders, annex A10b of the PRAG. This scenario is to be followed even though some of the invited candidates may not submit offers.

In all cases, the respective conclusions from the evaluation process must be justified in the Negotiation report for single tenders, Annex A10b of the PRAG.

Forms for the selection process for service contracts			
One tende	erer invited	More than one te	enderer invited
Negotiation report for single tenders	PRAG, Annex a10b_singletenderrep ort_en.doc	Negotiation report for single tenders	PRAG, Annex a10b_singeltenderrepo rt_en.doc
Notification Letter to awarded tenderer	PRAG, Annex b13a_notification_lette r_en.doc	Notification Letter to awarded tenderer	PRAG, Annex b13a_notification_letter _en.doc
		Letter to second best tenderer	PRAG, Annex b13b_lettersecond_bes t_en.doc
		Letter to unsuccessful tenderer	PRAG, Annex b13c_letterunsuccessf ul_en.doc

The Contracting Authority should send notification letter to the awarded company, as well as to the unsuccessful tenderers. Models of such letters can be found in the PRAG (sections 3, 4 and 5).

Contract with the successful tenderer could be drafted on the basis of the format provided in the tender documents.

TENDER PROCEDURES > EUR 20 000,00

NB!

For all tender procedures above EUR 20 000,00, the Beneficiary (i.e. Contracting Authority) must invite JS to observe the evaluation process by nominating observers.

Invitations for the opening session of the tenders have to be sent to JS within 10 days before the relevant date of opening. After receiving of the invitation, the members of the programme structure may appoint its representative to observe all or part of the evaluation process.

SIMPLIFIED PROCEDURE

(formerly known as 'COMPETITIVE NEGOTIATED' procedure)

Under the Simplified procedure, the Beneficiary (in its role of Contracting Authority) invites candidates of its choice to submit tenders. The Contracting Authority draws up a list of at least three candidates with a justification for its choice.

Simplified procedure applies to service, supply and works contracts. The procedures for supplies

Version 4 / March 2022

Page 23 of 91

and works should be minimum those described in the relevant PRAG chapter, and tender dossiers should contain at least those documents listed in the table below. The Beneficiary, in its capacity of Contracting Authority should prepare the tender dossier which describes in sufficient details procedures and expectations from the tenderer.

Publication: The tender dossier has to be published on the Programme website and the beneficiary's website (in its role of Contracting authority). More details are available below in section Procurement publications.

Submission of tenders: The invited tenderers must be allowed minimum 30 days from the dispatch of the letter of invitation to tender to submit their offers.

Simplified procedure for Simplified procedure for Simplified procedure for works service supply (for the simplified procedure and for the single tender procedure) - Invitation to tenderers - Invitation to tenderers Invitation to tenderers Α. Instructions to Α. Instructions to VOLUME 1 tenderers and tenderers and **Contract notice** SECTION 1: Instructions to **Contract notice** (including Additional tenderers, with Contract Notice (including information about (including Additional information Additional the Contract Notice, about the Contract Notice, where where applicable); applicable); information about **SECTION 2: Tender Form and** В. Draft contract and the Contract Declaration of honour on special conditions, Notice, where including annexes exclusion and selection criteriaapplicable); Form a.14 Draft contract **SECTION 3: Forms regarding** Β. Draft contract and Special conditions selection criteria: Legal entity file special conditions (to be added in the document) Annex I: general with annexes: SECTION 4: Technical Offer: conditions General conditions for Financial capacity m 4.4 Annex II + III: technical Overview of the tenderer's service contracts specifications + technical staff offer (to be tailored to the Terms of reference specific project) Technical and professional Organisation and capacity Annex IV: budget methodology breakdown (model financial CVs of key staff offer) Plant [Key experts (For contracts Work plan and programme Annex V: forms requiring key experts)] Power of attorney Form 4.3 C. **Further information** Budget Financial identification form Administrative Forms and other supporting (to be added in the compliance grid document) documents Evaluation grid SECTION 5: If applicable - Expenditure Administrative compliance grid D. Tender form for a verification: terms of supply contract and Evaluation grid Declaration of

The Beneficiary in its role of Contracting Authority shall prepare tender dossier, containing:

	PROJECT IMPLEME		N MANUAL
	Version 4 / Mar	ch 2022	Page 24 of 91
reference and report of factual findings (delete for global price contracts)] C. Other information: List of entities invited to submit a tender Administrative compliance grid Evaluation grid D. Tender submission form and declaration of honour on exclusion and selection criteria - Form A14	honour on exclusion and selection criteria - Form A14	SECTION 2: for works contra	Special conditions
All annexes included in the PRAG	All annexes included in the PRAG		included in the RAG

Selection process under Simplified procedure

Tenders are opened and evaluated by an **Evaluation Committee** appointed timely and formally by the Contracting Authority comprising:

- a non-voting Chairperson;
- a non-voting Secretary;
- an odd number of voting members (minimum of three).

The Evaluation Committee members should be appointed by official nomination (Administrative order of composition) of the Beneficiary in its role of a Contracting Authority, **based on their qualifications and skills**. Each member must have a reasonable command of the language in which the applications are submitted (English).

All members of the Evaluation Committee are obliged to sign a Declaration of Impartiality and Confidentiality. The format of the declaration is available under Annex A4 of the PRAG: Declaration of Impartiality and Confidentiality.

The process of evaluation include assessment of the candidates/tenders and tenderers under four types of criteria:

Type of criteria	Description
Eligibility criteria	Assessment whether the candidates/tenderers and tenders comply with the basic rules (nationality, origin, other essentials). For more information, refer to p. 2.3 of the PRAG.
Exclusion criteria	Assessment whether the candidates/tenderers fall under one or any

PROJECT IMPLEMENTATION MANUAL

Version 4 / March 2022

Page 25 of 91

	exclusion criteria. For more information, refer to p. 2.6.10. of the PRAG.
Selection criteria	Regardless of the type of procurement procedure used, the capacity of the candidate or tenderer to implement the contract is always assessed on the basis of objective criteria set out in the tender dossier. This includes assessment of the financial and economic capacity of candidates or tenderers and of their technical and professional capacity. For more information, refer to p. 2.6.11 of the PRAG.
Award criteria	In case of service contract the award criterion is "best value for money". The selection is based on comparison of the price and the technical quality of the received offers. The offer which provides the best value for money is awarded with the contract. Normally the ratio 20% price and 80% technical quality is used.
	In case of supply and works contracts, usually, the selection is based on the criterion "lowest price". The contract is awarded to the tender which, while being in order and satisfying the conditions laid down in the tender dossier, quotes the lowest price.
	For more information, please refer to p.2.6.11.4 of the PRAG.

The selection process under Simplified procedure includes the following steps:

I. Receipt and registration of tenders

The Contracting Authority must register the receiving of tenders, marking the date and time of reception, and provide a receipt for those delivered by hand. The envelopes containing the tenders must remain sealed and be kept in a safe place until they are opened. The outer envelopes of tenders must be numbered in order of receipt.

II. Preparatory meeting

First meeting of the Evaluation Committee has to be held before the Tender opening session. The tender dossier should have been distributed in advance to the members of the Evaluation Committee. The Chairperson presents the purpose of the tender, the procedures to be followed by the Evaluation Committee including the evaluation grid and selection and award criteria specified in the tender dossier.

III. Tender opening session

The Tender opening session is a formal process, which for supply and works tenders is also public. Although it is public, participation in the tender opening session is restricted to representatives of the companies which are tendering for the contract. The Evaluation Committee opens the tenders in public at the place and time fixed in the tender dossier.

During the tender opening session, the **tender opening checklist** has to be filled in by the Chairperson with the assistance of the Secretary of the Evaluation Committee.

The Chairperson must check that no member of the Evaluation Committee has a potential conflict of

Page 26 of 91

interest with any of the tenderers (on the basis of the tenders received, consortium members and any identified subcontractor).

The Evaluation Committee must check that the tenders are complete and to decide whether or not tenders comply with the formal requirements of the tender dossier. The summary of tenders received, which is attached to the **Tender opening report** must be used to record the compliance of each of the tenders with the formal submission requirements. The minutes of this meeting are included in the Tender Opening Report and it must be made available to the tenderers on request.

IV. Evaluation of offers

As part of the technical evaluation, the Evaluation Committee analyses the commercial aspects and, where applicable, the service component of the tenders to determine whether they satisfy the requirements set in the tender dossier. The results are recorded in a YES/NO grid for all elements specified in the tender dossier. No scoring method should be used. If the tender is divided into lots, the evaluation should be carried out lot-by-lot.

With the agreement of the other Evaluation Committee members, the Chairperson may communicate in writing with tenderers whose submissions require clarification, offering them the possibility to respond within a reasonable time limit to be fixed by the Committee.

In case of Simplified procedure for service contract:

Part 1: Checking of administrative compliance

The Evaluation Committee checks the compliance of tenders with the instructions given in the tender dossier and in particular the administrative compliance grid. Any major formal errors or restrictions affecting performance of the contract or distorting competition result in the rejection of the tender concerned.

Nationality of sub-contractors: the Evaluation Committee must check at this stage that the nationalities of any sub-contractors identified in the technical offers satisfy the Interreg - IPA CBC programme nationality rule. If the service provider is required by the terms of reference to provide supplies in accordance with detailed technical specifications laid down in the terms of reference, the Evaluation Committee must verify that the proposed supplies satisfy the rule of origin where applicable.

The tenderers could be requested to provide proof documents for the key experts proposed. This can include copies of the diplomas mentioned in the CV and employers' certificates or references proving the professional experience indicated in the CV. If missing proofs are requested it should only be for the relevant experience and diplomas which are among the requirements in the Terms of Reference.

The <u>Administrative compliance grid</u> included in the Tender Dossier must be used to record the administrative compliance of each of the tenders.

Part 2: Technical evaluation

The Evaluation Committee then examines the technical offers; the financial offers must remain sealed at this stage. When evaluating technical offers, each member awards each offer a score out of a maximum 100 points in accordance with the technical evaluation grid laid down in the tender dossier. Under no circumstances may the evaluation grid be changed.

Version 4 / March 2022

Page 27 of 91

In practice, it is recommended that tenders be scored for a given criterion one after another, rather than scoring each tender for all criteria before moving on to the next. Where the content of a tender is incomplete or deviates substantially from one or more of the technical award criteria laid down in the tender dossier (e.g. the required profile of a certain expert), the tender should be automatically rejected, without being given a score, but this should be justified in the evaluation report.

For experts the scores should be given in comparison to the requirements stated in the Terms of Reference.

Each voting member of the Evaluation Committee completes an **Evaluation grid** to record his/her assessment of each technical offer in order to establish a general appreciation of strengths and weaknesses of the individual technical offers.

On completion of the technical evaluation, the points awarded by each member are compared at the Committee's session. Besides the numerical score, a member must explain the reasons for his/her choice and defend his/her scores before the Committee.

The Evaluation Committee discusses each technical offer and each member awards it a final score. The Committee members may modify their individual evaluation grids as a result of the general discussion on the merits of each offer.

Once discussed, each Evaluation Committee member finalizes his/her evaluation grid on each of the technical offers and signs it before handing it over to the Secretary of the Evaluation Committee. The Secretary must then compile a summary of the comments of the Committee members as part of the Evaluation Report.

In the case of major discrepancies, a full justification has to be provided by dissenting members during a meeting of the Evaluation Committee.

The Secretary calculates the aggregate final score, which is the arithmetical average of the individual final scores.

The Evaluation Committee might decide to implement interviews with proposed key experts to assess their competences, either by telephone or personally. *Depending on the type of service and the size of the contract this can be strongly recommended.*

Once the Evaluation Committee has established each technical offer's average score (the mathematical average of the final scores awarded by each voting member), any tender falling short of the 75-point threshold is automatically rejected. If no tender achieves 75 points or more, the tender procedure will be cancelled.

Out of the tenders reaching the 75-point threshold, the best technical offer is awarded 100 points. The others receive points calculated using the following formula:

Technical score = (final score of the technical offer in question/final score of the best technical offer) x 100.

	Maximum possible	Tenderer 1	Tenderer 2	Tenderer 3
Evaluator A	100	55	88	84

PROJECT IMPLEMENTATION MANUAL

Version 4 / March 2022

Page 28 of 91

Evaluator B	100	60	84	82
Evaluator C	100	59	82	90
Total 300		174	254	256
Average score (mathematical average)		174/3=58,00	254/3=84.67	256/3=85.33
Technical score (actual final score/highest final score)		Eliminated*	84.67/85.33x100 = 99.22	100.00

* Only tenderers with average score of at least 75 points qualify for the financial evaluation.

Part 3: Financial evaluation

Upon completion of the technical evaluation, the envelopes containing the financial offers for tenders who were not eliminated during the technical evaluation (i.e., those which have achieved an average score of 75 points or more) are opened and all originals of these financial offers are initialed by the Chairperson and the Secretary of the Evaluation Committee.

The Evaluation Committee has to ensure that the financial offer satisfies all formal requirements. A financial offer not meeting these requirements may be rejected. Any rejection on these grounds will have to be fully justified in the Evaluation Report.

The Evaluation Committee checks that the financial offers contain no arithmetical errors. Any arithmetical errors are corrected without penalty to the tenderer. The envelopes containing the financial offers of rejected tenderers following the technical evaluation must remain unopened and retained. They must be archived by the Contracting Authority together with the other tender procedure documents.

In the case of fee-based contracts, the total contract value comprises the fees (including employmentrelated overheads), the incidental expenditure and the provision for expenditure verification, which are specified in the tender dossier. In the case of lump-sum contracts only total contract value is provided. The total contract value is compared with the maximum budget available for the contract. Tenders exceeding the maximum budget allocated for the contract are eliminated. For the Macedonian project partners: exchange rate for conversion of financial offers to euro should be specified in Instructions to tenderers. Otherwise, InforEuro exchange rate from month of launching the tender procedure must be applied.

The Evaluation Committee then proceeds with the financial comparison of the fees between the different financial offers. The provision for incidental expenditure, as well as the provision for expenditure verification is excluded from the comparison of the financial offers as it was specified in the tender dossier. In case of lump-sum contract the total contract value is used as basis for financial evaluation.

The tender with the lowest total fees + lump sums receives 100 points. The others are awarded points by means of the following formula:

Financial score = (lowest total fees + lump sums / total fees + lump sums of the tender being considered) x 100.

When evaluating financial offers, the evaluation committee compares only the total fees and lump

sums.

Specimen Tender Evaluation Summary: Financial Evaluation *

	Maximum possible	Tenderer 1	Tenderer 2	Tenderer 3
Total fees			€ 951.322	€ 1.060.452
Financial score (lowest total fees/actual total		Eliminated following technical evaluation	100	951.322/1.060.452 x100 = 89.71
fees x 100)				

* Only tenderers with average scores of at least 75 points in the technical evaluation qualify for the financial evaluation

Part 4: Choice of contractor

The best value for money is established by weighing technical quality against price on an 80/20 basis. This is done by multiplying:

- the scores awarded to the technical offers by 0,80,
- the scores awarded to the financial offers by 0,20.

Specimen Tender Evaluation Summary: Composite Evaluation

	Tenderer 1	Tenderer 2	Tenderer 3
Technical score x0.80		99,22 x 0.80 = 79.38	100.00x0.80 = 80.00
Financial score x0.20	Eliminated following technical evaluation	100.00x0.20= 20.00	89.71x0.20= 17.94
Overall score		79.38 + 20.00= 99.38	80.00 + 17.94= 97.94
Final ranking		1	2

The resulting, weighted technical and financial scores are then added together to find the tender with the highest score, i.e. the best value for money. It is essential to make the calculations strictly according to the above instructions. The Evaluation Committee's recommendation shall be to award the contract to the tender achieving the highest overall score on the condition that the documentary evidence submitted by the tenderer for the exclusion and selection criteria are verified and accepted.

In case of simplified procedure for supply and works contracts:

Part 1: Administrative compliance

Before conducting a detailed evaluation of the tenders, the Evaluation Committee checks that they comply with the essential requirements of the tender dossier (i.e. the **Administrative compliance grid**). A tender is deemed to comply if it satisfies all the conditions, procedures and specifications in the tender dossier without substantially departing from or attaching restrictions to them. Substantial departures or restrictions are those which affect the scope, quality or performance of the contract, differ widely from the terms of the tender dossier, limit the rights of the Contracting Authority or the tenderer's obligations under the contract or distort competition for tenderers whose tenders do comply.

The administrative compliance of each of the tenders must be recorded in the Evaluation Report.

Part 2: Technical compliance of tenders

The detailed technical evaluation of the tenders takes place after the administrative compliance check and should be formalized with the **Evaluation grid**. The criteria to be applied are those published in the tender dossier and, accordingly, the evaluation grid included in the tender dossier must be used. **Under no circumstances may the Evaluation Committee or its members change the evaluation grid communicated to the tenderers in the tender dossier.**

The purpose of this evaluation is to assess whether or not the competing tenders meet the selection criteria and the minimum technical requirements. Tenders which do not meet the selection criteria and the minimum technical requirements must be rejected.

Rule of origin: All tenders must satisfy the rule that **the goods to be supplied and the materials to be used for the construction** fulfil the requirements, set in section 2.3.7 of the PRAG. In case of any doubt as to the origin of goods, additional information must be requested. The tenderer will be required to provide, if possible prior to the signature of the contract, proof of origin in the form of a Certificate of Origin or other official documentation. To establish origin, one must determine where the product in question has been obtained or produced. Tenders which clearly fail to satisfy the rule of origin **must be rejected.** The rule of origin does not apply to the contractor's equipment which will be used during the construction.

Nationality of sub-contractors: The Evaluation Committee must check at this stage that the nationalities of any sub-contractors identified in the technical offers satisfy the nationality rule, also describe in section 2.3.1 of the PRAG.

The Evaluation Committee rules on the technical compliance of each tender, classifying it as technically compliant or not technically compliant.

Part 3: Evaluation of financial offers

Once the technical evaluation has been completed, the Evaluation Committee checks that the financial offers contain no arithmetical errors. Any arithmetical errors are corrected without penalty to the tenderer.

If the tender is in one lot, the contract is awarded to the cheapest technically compliant offer.

If the tender procedure contains several lots, financial offers are compared for each lot. The financial evaluation will have to identify the best financial offer for each lot, taking into consideration any eventual discounts granted by the tenderers.

Specimen of application of discounts: Company A offers a discount of 20% if awarded Lots 1 and 3, Company B offers a discount of 10% if awarded all three Lots, Company C offers NO discount.

	Company A	Company B	Company C	Ranking without discount
LOT 1	90	80	70	Company C
LOT 2	Not bidding	40	50	Company B
LOT3	60	70	55	Company C

After applying the discount:

PROJECT IMPLEMENTATION MANUAL

Version 4 / March 2022

Page 31 of 91

	Company A (20% discount)	Company B (10% discount)	Company C (no discount)
LOT 1	72	72	70
LOT 2	Not bidding	36	50
LOT3	48	63	55

The 3 combinations possible:

Combination 1: 72 + 40 + 48 = 160

Combination 2: 72 + 36 + 63 = 171

Combination 3: 70 + 50 + 55, but since for Lot 2 there is a cheaper price offered, the sum becomes: 70 + 40 + 55 = 165

The Contracting Authority must choose combination 1, awarding contracts for Lots 1 and 3 to company A and Lot 2 to company B for the initial price offered.

Part 4: Choice of contractor

The successful tenderer is the one submitting the cheapest tender classified as "technically compliant" during the technical evaluation. It must be declared the successful tender if it is equal to or lower than the maximum budget available for the contract. For the Macedonian project partners: exchange rate for conversion of financial offers to euro should be specified in Instructions to tenderers. Otherwise, InforEuro exchange rate from month of launching the tender procedure must be applied.

In the case of abnormally low tenders, the Evaluation Committee must request any relevant information concerning the composition of the tender. If, for a given contract, tenders appear to be abnormally low, the Contracting Authority must, before rejecting such tenders on that ground alone, request in writing details of the constituent elements of the tender which it considers relevant and verify those constituent elements, after due hearing of the parties, taking account of the explanations received.

The justification for accepting or rejecting an abnormally low offer must be recorded in the Evaluation Report.

V. Conclusions of the Evaluation Committee

As a result of its deliberations, the Evaluation Committee may make any of the following recommendations:

Tender	Award the contract to the tenderer which	Cancel ¹ the tender procedure in exceptional	
procedure	has submitted a tender	circumstances, such as:	
for:		circumstances, such as.	

 $^{^{1}}$ For more information please refer to p. 2.6.13 "Cancellation of procurement procedures" of the PRAG.

PROJECT IMPLEMENTATION MANUAL

Version 4 / March 2022

Page 32 of 91

Service contract	 which complies with the formal requirements and the eligibility rules; whose total budget is within the maximum budget available for the project; which meets the minimum technical requirements specified in the tender dossier; and which is the best value for money (satisfying all of the above conditions). 	 none of the tenders satisfies the selection/award criteria of the tender procedure; no tenders achieved the minimum threshold during the technical evaluation; total price (comprising both the fees, the incidental expenditure and the provision for expenditure verification) of all tenders received exceed the maximum amount available for the contract.
Supply and Works contract	 which complies with the formal requirements and the eligibility rules; whose total budget is within the maximum budget available for the project; which meets the minimum technical requirements specified in the tender dossier; and which is the least expensive tender (satisfying all of the above conditions). 	 none of the tenders satisfies the selection/award criteria of the tender procedure; all tenders received exceed the maximum budget available for the contract.

The entire procedure (technical and financial evaluation) is recorded in the **Evaluation Report**. The report has to be signed by the Chairperson, the Secretary and all voting members of the Evaluation Committee.

VI. Notifications and signature of the contract

The successful and unsuccessful tenderers are informed on the results of the evaluation (format letters available at the web-page of PRAG). The successful tenderer is invited to the signature of the **Contract**. Format of the contract is provided in the tender documents.

RESTRICTED PROCEDURES

Calls for tender are restricted where all economic operators may ask to take part but only candidates satisfying the selection criteria may submit a tender. Under the restricted procedure, the Contracting Authority invites a limited number of candidates to tender.

Restricted procedure applies only in case of **service contracts** and in exceptional cases restricted tender procedure may be used in works contracts. The procedure follows two-step process: In the first step a public invitation for submission of expression of interest is issued. In the second step the initial offers are reviewed and a short-list of candidates is formed. The short-listed candidates are invited to submit full proposals.

For more information, please refer to points 3.4 (in case of service contracts) and 5.4 (in case of works contracts) of the PRAG.



Version 4 / March 2022

Page 33 of 91

OPEN PROCEDURES

Calls for tender are open where all interested economic operators may submit a tender. The procedure follows one step process where open invitation for submission of tenders is issued either on national and international level. The contract is given maximum publicity through the publication of a notice. Depending on whether it is a local or international open procedure the procurement notice is to be published in all appropriate media. **The open procedure is applicable to supply and works contract.**

The successful and unsuccessful tenderers should be informed on the results of the evaluation (format letters available at the web-page of PRAG). There must be a "standstill period" for the supply Contracts with a value of more than EUR 300,000 between notification of the tenderers and signature of the Contract. For more information, please refer to article 2.10.1 of PRAG.

For more information, please refer to points 4.3, and 4.4 (in case of supply contracts), and 5.3 and 5.5 (in case of works contracts) of the PRAG.

PROCUREMENT PUBLICATIONS

Having regard to the Art. 163 of Regulation (EU, Euratom) 2018/1046 of the European Parliament and of the Council of 18 July 2018 on the financial rules applicable to the general budget of the Union, amending Regulations (EU) No 1296/2013, (EU) No 1301/2013, (EU) No 1303/2013, (EU) No 1304/2013, (EU) No 1309/2013, (EU) No 1316/2013, (EU) No 223/2014, (EU) No 283/2014, and Decision No 541/2014/EU and repealing Regulation (EU, Euratom) No 966/2012 and Art. 264 of Commission Delegated Regulation (EU) No 1268/2012, and considering p. 2.4.2 "Open procedures" of the PRAG, the Beneficiaries are obliged to ensure widest possible participation in competitive tendering and the requisite transparency.

Depending on the type of tender procedure, the following documents should be published:

- For **Simplified procedures:** Completed tender dossier and Contract notice (including Additional information about the Contract Notice, where applicable) should be published on the Programme's web site and the grant Beneficiary's website (in its role of Contracting authority).
- For Local open tender procedures for supply / works: Complete tender dossier, Contract notice ((including Additional information about the Contract Notice, where applicable) (Annexes A5e and A5f of the PRAG), Summary Contract notice (annexes C3 or D3 of the PRAG) and Contract award notice (Annex A5g of the PRAG) should be published in all appropriate media, in particular on the Programme's web site and the grant Beneficiary's website (in its role of Contracting authority). Additionally, Summary Contract notice should be published in official journal of the partner country or any equivalent media in which the action is being carried out.
- For International open tender for supply / works or International restricted tender procedure for service: Complete Tender dossier; *Prior information notice* (Annex A5d of the PRAG); *Contract notice* ((including Additional information about the Contract Notice, where

Version 4 / March 2022

Page 34 of 91

applicable) (Annexes A5e and A5f of the PRAG); *Shortlist notice*² (Annex B6 of the PRAG); *Contract award notice* for international calls (annexes B14a, C9a or D9a of PRAG) should be published in all appropriate media, in particular on the Programme's web site and on the grant Beneficiary's website (in its role of Contracting authority). Additionally, *Prior information notice*; *Shortlist notice*; *Contract notice* and *Contract award notice* should be published in the **Official journal of the European Union (OJEU)**³;

- To ensure the maximum compliance with the article 160, para.1 of the Regulation (EU, Euratom) 2018/1046 of the European Parliament and of the Council of 18 July 2018 on the financial rules applicable to the general budget of the Union, amending Regulations (EU) No 1296/2013, (EU) No 1301/2013, (EU) No 1303/2013, (EU) No 1304/2013, (EU) No 1309/2013, (EU) No 1316/2013, (EU) No 223/2014, (EU) No 283/2014, and Decision No 541/2014/EU and repealing Regulation (EU, Euratom) No 966/2012, the beneficiary should use several instruments, observing of the principles of transparency:
- All relevant notices should be published in official journal of the partner country or any equivalent media and on the Programme's web site and the grant Beneficiary's website (in its role of Contracting authority).
- FAQ/Clarifications; Cancellation notice (Annex A5a of the PRAG), Corrigendum (Annex A5b of the PRAG) and Notice for modification of contract (Annex A5c of the PRAG), if any, should be published in all appropriate media, in particular on the Programme's web site and on the grant Beneficiary's website (in its role of Contracting authority). Additionally, for International open tenders the forms of documents required by the administration of the web site of the OJEU should be used.

The requirements for procurement publications can be summarized as follows:

		Published on/in:		
Type of procedure	Document	Beneficiary's website	Official journal of the partner country or any equivalent media	Progra mme's web site

² Related to International restricted tender procedures.

³ Please have in mind that the templates available on the web site of the OJEU may differ from the templates of PRAG. Please use the respective templates, when making a publication to the web site of the OJEU. In all other publications (Programme's web site, grant Beneficiary's website and national press), please use the templates of the PRAG.

Interreg - IPA CBC

PROJECT IMPLEMENTATION MANUAL

Version 4 / March 2022

Page 35 of 91

Simplified procedure	Contract notice (Annex A5e and A5f/ b8o3/ ds2 of the PRAG)	✓		✓
Local open tender for supply	Contract notice (including Additional information about the Contract Notice, where applicable) (Annexes A5e and A5f of the PRAG)	✓		✓
in tende	Summary Contract notice (Annex C3 of the PRAG)	✓	✓	✓
cal ope	Contract award notice (Annex A5g of the PRAG)	✓		✓
Ľ	Notice for modification of contract (Annex A5c of the PRAG)	~		~
cal open tender for works	Contract notice (including Additional information about the Contract Notice, where applicable) (Annexes A5e and A5f of the PRAG)	✓		✓
n tende	Summary Contract notice (Annex D3 of the PRAG)	~	✓	~
	Contract award notice (Annex A5g of the PRAG)	✓		✓
Č	Notice for modification of contract (Annex A5c of the PRAG)	\checkmark		✓
r for	Prior information notice (Annex C1 of the PRAG)	✓	✓	~
International open tender for supply	Contract notice (including Additional information about the Contract Notice, where applicable) (Annexes A5e and A5f of the PRAG)	✓	~	~
Inter	Contract award notice (Annex A5g of the PRAG)	\checkmark	✓	~

Interreg - IPA CBC

PROJECT IMPLEMENTATION MANUAL

Version 4 / March 2022

Page 36 of 91

	Notice for modification of contract	✓	✓	✓
	(Annex A5c of the PRAG)			
ķ	Prior information notice (Annex D1 of the PRAG)	✓	✓	 ✓
International open tender for works	Contract notice (including Additional information about the Contract Notice, where applicable) (Annexes A5e and A5f of the PRAG)	~	~	✓
ational e	Contract award notice (Annex A5g of the PRAG)	✓	~	 ✓
Interna	Notice for modification of contract (Annex A5c of the PRAG)	~	✓	~
ຍ ວ	Prior information notice (Annex B1 of the PRAG)	✓	✓	✓
ational restricted tender for service	Contract notice (including Additional information about the Contract Notice, where applicable) (Annexes A5e and A5f of the PRAG)	~	✓	~
restric	Shortlist notice (Annex B6 of the PRAG)	✓	✓	 ✓
	Contract award notice (Annex A5g of the PRAG)	\checkmark	\checkmark	✓
Intern	Notice for modification of contract (Annex A5c of the PRAG)	✓	✓	✓
	Tender dossier	\checkmark	✓	\checkmark
edures	FAQ/Clarifications – if applicable	✓		✓
For all procedures	Corrigendum – if applicable (Annex A5b of the PRAG)	✓	✓	✓
For a	Cancellation notice – if applicable (Annex A5a of the PRAG)	~	✓	~

For more information regarding the deadlines for publications, refer to Annex A11e "Guidelines

Page 37 of 91

publication" of the PRAG.

All documents for publication, depending on the type of the respective procurement procedure, should be accompanied by scanned official cover letter and sent to the JS Communication officer, via the Beneficiary portal. The electronic documents and the cover letter should be sent by an official representative of the Contracting authority (Lead partner or Project partner) under each procurement procedure. The documents should reach the JS at least 5 days before the date of publication needed. In order to ensure the simultaneous publication to the Programme's web site and other media, Beneficiaries should note in the cover letter the date of publication needed, e-mail for contacts and any other specific information. Beneficiaries will receive confirmation for the date of publication to the Programme's web site on the contact e-mail, mentioned in the cover letter.

The JS will not issue publication reference numbers, but will apply the reference numbers proposed by the Beneficiaries (in free format). Since for international tenders the reference numbers issued by the OJEU are provided after publication, the JS recommends the use of both numbers (issued by the Beneficiaries and by the OJEU) in the process of evaluation, contracting and reporting.

The publication to the Programme's web site is carried out by the JS. All publications will be available in the "Public tenders" section of the site: www.ipa-cbc-007.eu

NB! The Beneficiaries bear sole responsibility for the content and the quality of tender documents, published on the Programme's website, as well as for the simultaneous publication to all other media (web site of the OJEU, Beneficiary's website and/or official journal of the partner country or any equivalent media).

The Beneficiaries should respect all other requirements for publication, stipulated in the PRAG and the present Manual, particularly related to templates of documents and deadlines for publications.

4.4. Modifying sub-contracts

The contracts, concluded in result of procurement procedure, may need to be modified during their execution period. The procedure for modification has to be launched in exceptional cases. **Contract modifications must be formalized through:**

- an administrative order to the contract; or
- an addendum to the contract.

Substantial modifications to the contract must be made by means of an addendum. Such an addendum must be signed by the contracting parties. The purpose of the addendum or administrative order must be closely connected with the nature of the project covered by the initial contract.

Type of changes			
Changes with addendum	Changes with administrative order	Inadmissible changes	
Changes of the contract duration	Changes of address	Changes post factum	
Amendment in project team (experts in service contracts)	Changes of bank account	Changes (extending) in the implementation period of the	

Version 4 / March 2022

Page 38 of 91

contract over the maximum period
for completion of the project.

Modifications, which will lead to substantial changes of the scope of works (for works contracts), delivered supply/equipment (for supply contracts) and project scope and objectives (for service contracts) **are not allowed.** Addenda with retroactive effect are not allowed.

A request for contract modifications should not automatically be accepted by the Contracting Authority (Beneficiary). There must be justified reasons for modifying a contract. The Contracting Authority (Beneficiary) must examine the reasons given and reject requests which have little or no substantiation. Contracts can only be modified within the execution period of the project. For more details see point 2.11 of the PRAG.

4.5. Derogation to the rule of origin

NB!

NB!

All goods (supplies and materials) purchased under a procurement contract, must originate from the EU or from an eligible country according to Annex A2b to the PRAG. For more information regarding the rules of nationality and origin, please rfer to p. 4.1 Basic rules of the PIM.

In accordance with point 2.3.9 "Derogations to the rules of nationality and origin" of the PRAG, exceptions to the rule of origin may be made in some cases.

The award of derogation to the rule of origin is decided on a case-by-case basis by the Managing authority (MA) <u>before the procurement procedure is launched</u>. If the award of contract is preceded by a tender procedure, the derogation must be mentioned in the Contract notice (if published). In such cases, except where justified, the derogation would concern not only one country but would be open to any origin.

Prior the submission of a Request for derogation to the rule of origin, the Beneficiaries should perform a large-scale inquiry of suppliers. As "supplier" is considered a trader-producer or official representative of the producer, or middleman of the relevant equipment. "Large-scale inquiry" should be considered an analysis, which is not focused only on local/regional suppliers. As a result of the inquiry, the Beneficiaries should submit the correspondence, containing official answers from at least three suppliers, one of which, operating at national level, together with the Request for derogation to the rule of origin. The formal inquiry and the lack of the relevant answer do not fulfill the above conditions for submission of the Request for derogation to the rule of origin.

Reasons for applying derogation:

I. Unavailability of Goods

Proof must be provided in case of purchase of specific professional equipment, which is supposedly not available with EU or other eligible countries' origin. Beneficiaries should contact wide range of potential suppliers and collect written confirmation of non-availability of goods in respect to the rule of origin. In order to obtain the derogation to the rule of origin for the reason of unavailability of goods, the Lead partner has to submit Request for derogation to the rule of origin (Annex 13 of the PIM), accompanied with:

- Reasons for applying the derogation rule;
- Explanation by the concerned party;

- Documents and other relevant information;
- Market study proving that the goods in question are not produced inside the eligible countries;
- Official inquiry to the Suppliers asking for the defined goods produced in the eligible countries;
- At least three official answers from the Suppliers describing that requested goods produced in the eligible countries are not available on the market;
- Proof for incompatibility with similar to EU or other eligible countries origin equipment;
- Web research (in case of smaller contracts), etc.

II. Reasons of Extreme Urgency

"Extreme urgency" and "unforeseen events" refer to external factors only. These external factors need to be truly unforeseen such as natural disasters. For instance, archaeological discoveries during construction work cannot be considered unforeseen in old cities where excavation work frequently leads to archaeological discoveries. Internal factors generally do not constitute unforeseen extreme urgency. This includes cases in which a Contracting authority started a procurement procedure too late as well as cases in which a project is running out of time. In general, reasons of extreme urgency are rear situations for derogation to the rule of origin. In order to obtain the derogation to the rule of origin for the reason of extreme urgency the Lead partner has to submit Request for derogation to the rule of origin (Annex 13 of the PIM), accompanied with:

- Reasons for applying the derogation rule;
- Explanation by the concerned party;
- Documents and other relevant proofs;
- Reasons of extreme urgency are sufficient and well justified, etc.

III. Realization of a project Impossible or Exceedingly Difficult

As a general principle, the application of the rule of origin should not make theimplementation of the project impossible or exceedingly difficult. Examples:

- Sometimes a purchase of specific professional equipment is necessary for project's implementation, e.g. hydrological, geological measurements equipment, etc. is usually not available with the required origin;
- Exceedingly difficult realization of the project occurs e.g. when the service or equipment is available in the concerned countries, but its excessive price (compared to the non EU country) directly endanger the possibility to achieve the project objectives. This means that the general principles of value for money, effectiveness and proportionality should be considered also. Sufficient written proof or expert advice should be submitted by the Beneficiary to prove unforeseeable circumstances at the time of the application, concerning budget planning.

In order to obtain the derogation to the rule of origin for the reason of realization of a project impossible or exceedingly difficult the Lead partner has to submit Request for derogation to the rule of

origin (Annex 13 of the PIM), accompanied with:

- Reasons for applying derogation rule;
- Explanation by the concerned party;
- Documents and other relevant proofs;
- Market study is conducted and it is clear that the goods in question are not produced inside the eligible countries;
- Official inquiry to the Suppliers asking for the defined goods produced in the eligible countries;
- At least three official answers from the Suppliers describing that requested goods produced in the eligible countries are not available on the market;
- Web research have been conducted (in case of smaller contracts);
- Incompatibility with similar to EU or other eligible countries origin of equipment;
- Written proof for unforeseeable circumstances planned in the budget at the time of application, etc.

Procedure for approval of the Request for derogation to the rule of origin

The derogation procedure starts with submission of Request for derogation to the rule of origin (Annex 13 of the PIM), supported with required documents. In all cases, the request should be signed by the Lead Partner (if the derogation is asked by the Project partner the request should be submitted through the Lead partner) to the Joint Secretariat (JS), through the Beneficiary portal. Within 5 working days, the JS should perform a check of the submitted request in terms of availability of all supporting documents proving the necessity of derogation. In case of missing documents, the JS should send a notification to the Lead Partner to send the documents within 5 calendar days of receipt of the notification. After completion of the check, the JS has to submit the whole documentation, supported with the check list to the MA. Within 5 working days the experts has to examine the documentation for derogation and propose a justified decision. Based on the performed check-up, decision for approval or rejection of the Request for derogation to the rule of origin should be drafted and submitted to the Head of MA for approval. The award of the derogation is decided on a case-by-case basis by the MA and is valid only for the specific case and for limited period of time.

The procedure for derogation could be executed only in case of supply of specific professional equipment and if the above listed conditions are respected.

The unavailability of daily used office equipment, such as printer, PC, fax, telephone, GPS device etc., cannot be considered a substantial obstacle for the project implementation.

Additionally, the excessive unit price should not be considered as a reason for request of derogation, having in mind that the Beneficiaries should be familiar with the

NB!



Version 4 / March 2022

Page 41 of 91

5. State aid and de minimis provisions

5.1. Basic rules

NB!

State aid is any aid granted by a Member State or through state resources in any form which distorts competition or threatens to distort competition by favouring certain undertakings or the production of certain goods, therefore affecting trade between Member States. Within the Iterreg – IPA CBC Programme no state aid is granted. Public support given by the Programme to undertakings for activities of economic character is granted under the de minimis rule. This implies that undertakings will receive grants only if they have not received public aid under the de minimis rule totaling more than 200,000 EUR within three fiscal years from the date of granting the aid.

The Programme Provisions regarding the state aid are laid down in the Attachment 2 to the Guidelines for Applicants and in Article 6 of the Subsidy contract.

During the life-cycle of the project the project partners located in Bulgaria have to ensure that all activities are implemented in compliance with the respective national legislation related to competition and state aid. To this end, the Lead partner and the project partners shall ensure publicity and transparency of the activities and project outputs and results, which can create an economic advantage to an economic operator.

In view of the project activities, all beneficiaries are reminded that recipient of state aid can be any undertaking (individual or legal person) receiving an advantage through the project that it would not have received under normal market conditions. This means that the rules for state aid apply to all undertakings – either participating as project partners, or third parties (indirect aid) receiving benefits from the project (such as participants in project activities like trainings, seminars, workshops etc.).

In case a situation of distorting competition by favouring certain undertakings arises during the implementation period of the operation, the Lead partner shall immediately notify the MA.

The observance of the above mentioned conditions is closely verified / monitored by the Programme bodies at all levels (first level controllers, JS and MA) not only during the pre-contracting phase, but also during the whole implementation period of the projects.

The aim of the control during the implementation period of the projects is to identify any potential situation of state aid at the current stage of the project development. The checks are to be made by the first level controllers and JS and if such situation is identified it should be reflected in the respective checklists issued by them and immediately reported to the MA.

In case the Programme bodies find that the Lead partner or any project partner made false declarations regarding state aid, the MA is entitled to terminate the subsidy contract, in whole or in part, and to demand repayment of the amounts already paid.

The partners located on the territory of Republic of North Macedonia shall follow the applicable national regulations regarding state aid.

5.2. De minimis aid for third parties

Under some projects a certain amount has been granted in the form of de minimis aid for

Version 4 / March 2022

Page 42 of 91

implementation of particular activity/activities, which gives economic advantage (a benefit) to undertakings.

Where a part of the subsidy is awarded in the form of de minimis aid for implementation of specific activity, but the partner is not final user of the aid, i.e. implementation of this activity will give advantage to third parties (the project target groups and/or participants in the project activities), the respective partner should formalise in an appropriate manner the use of the corresponding funds by each particular undertaking (e.g. through signature of declaration, agreement signed between the beneficiary and the final user, etc.).

The document should contain at least the name and national identification number of the undertaking (individual or legal person), sector, division, group and range according to the National classification of the economic activities – 2008 of the National Statistical Institute, the exact amount of the aid and the date the aid was conferred.

NB! Undertakings which represent third parties can receive de minimis aid under the projects only if they have not received public aid under the de minimis rule totaling more than 200 000 EUR within three fiscal years from the date of granting the aid. Check for compliance with this requirement can be performed by a declaration and in the De minimis register: http://minimis.minfin.bg/.

The Lead Partners are obliged to officially notify the Managing Authority about any undertaking, which is a final user of the aid, immediately but not later than the day following the date, when the formal document for receiving the aid by the respective undertaking is signed. The notification shall include as a minimum the name and national identification number of the undertaking (individual or legal person), the exact amount of the aid, the date the aid was granted, and a copy of the document governing the receipt of aid.

6. Reporting

The Lead partner shall report electronically the progress of the project implementation on quarterly basis (three-month) with the exception of the last reporting period, which may be shorter/longer than 3 months.

The first reporting period starts with the start date of the project implementation period defined in Article 2 of the Subcidy Contract. The implementation period of the operation starts on the date following the date the contract enters into force. The last reporting period always ends by the end date of the project.

Example: If the Subsidy Contract is signed on 22.06.2019, and the first day of project implementation of a 10-month project is 23.06.2019, the first quarter of project implementation should be: 23.06.2019 - 22.09.2019, and the last reporting period should be: 23.12.2019 - 22.04.2020.

The **Project Progress Report (PPR)** (Annex 3) shall provide information about the progress of the project activities as they are implemented by the PPs within the reporting period and the level of

Version 4 / March 2022

Page 43 of 91

achievement of the activities' outputs. Additionally, brief description of the procurement procedures and visibility measures carried out within the reporting period shall be also highlighted in the PPR.

The PPR is to be filled in by the LP (using the information provided by the PPs) and sent to JS. through the Beneficiary portal. The progress of the activities coveres only the the respective reporting period. For each previous reporting period, the information (reported by the LP and approved by the JS) will be included automatically. The attached supporting documentation have to be realated only to the current reporting period.

Please, note that the documents related with procurement procedures and contracts under the project, should be uploaded in the respective sections of the BP. To the PPR should be attached all documental proves for the implementation of the contracts.

NB! The Lead partner has to submit the PPR to the Joint Secretariat through the Beneficiary portal of the Programme website. The deadline for submission of the PPR is no later than 10 (ten) working days after the end date of the respective reporting period. The Lead partners are reminded that the failure to submit the required reports will be qualified as a basis for termination of the Subsidy Contract.

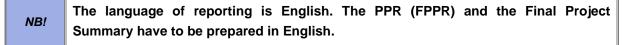
The reporting of the outputs resulted from the implementation of the project activities in the PPR differs from the achievement of Output Indicator/s (OIs).

The corresponding checks and approval procedures on the PPR shall be done within 30 working days after submission of the PPR by the LP to JS. The deadline for response/submission of the necessary documents or clarifications related PPR by the LP to the JS is 5 working days. The LP shall be duly notified for the PPRs' approval within 5 working days after the approval.

NB! The Final Project Progress Report (FPPR) has to be submitted within 20 (twenty) working days after the end of the the project implementation and has to cover the whole period of the implementation of the project, the information about the project's contribution to the horisontial issues, etc. shall be reported by the LP only in the FPPR.

The preparation, submission, corresponding checks and approval procedures for the FPPR are identical to those for the Project Progress Reports.

Together with the FPPR, the LP is required to submit breaf overview of the objectives reached, activities implemented and outputs achieved by the project in Final Project Summary (Annex 3.1). The information shall be used by the MA / NA / JS for promotion of the project.



6.1. Content of the PPR

Main data

Version 4 / March 2022

Page 44 of 91

This section contains administrative information for the project: name, reference number, reporting period, name of LP, contact details, etc. The PPR contains a statement of the LP, saying that the information and documentation in this progress report and its attachments give a correct description of the implementation and the present status of the project part.

Activity report

LP is requested to provide an overview of the activities carried out during the reporting period and of the degree of achievement of the project's objectives and outputs, to report on the level of involvement of all partners and to explain the main problems faced during the period. In addition to its importance as tool for presenting the projects achievements, the activity report allows also for the verification of the progress of the project in implementing the work plan as described in the approved Application Form and consists of the following sections:

- **Summary of the project activities** LPs are requested to provide an overview of the activities carried out **during the respective reporting period** (information for previous reporting periods will be included automatically), as well as the delivered outputs. At the same time, LP has to compare the summarized data, concerning the implemented activities with the original information from the Application form. In case of deviations and/or differences, justification for the reasons has to be provided. Please, note that the information in this section have to be detailed in order the assessment of the PPR to be maximum comprehensive and prompt;
- Public procurement procedures all completed procurement procedures should be listed in this section. Information concerning the type of procedure, amount of the contract, date and name of the contractor should be included. Please, note that the list of finalized procurement procedures should be complemented cumulatively (not only for the reporting period);
- Project Implementation timeframe LP should provide information about the implementation
 of the activities in accordance to the action plan. All deviations and/or differences, in
 comparison to the Action plan set in the Application Form schedule, should be reported, as
 well as their impact on the implementation of other project activities. (*Example:* If the
 procedure for supply of promotional materials is not finalized, explain if and how this could
 affect the correlated project activities such as the planned public events.);
- Information and publicity activities that have been carried out during the respective reporting period (information for previous reporting periods will be included automatically). The reported information should include: lists of publications in the media, specifying the details such as name of the media, date/issue of publishing/airing, type of publication (advertisement, paid press release, TV/radio clip, etc.), and with relevant hyperlinks (whenever possible); in case of radio/TV publications also specify the duration of the publication/ad and the number of airings; promotional materials (with quantities); developed information tools under the project web sites, plarforms (with relevant hyperlinks), etc.. For better representation of project activities in the relevant reporting period, it is desirable to submit photos of performed activities with a quality not less than 4000 pixels per 3000 pixels or not less than 12 megapixels. Photos should be sent as an attachment to the respective progress report and should be in order to promote the project activities;

Page 45 of 91

- **Project modifications** description of the changes in the reporting period, which did not require subsidy contract modification, are automatically listed here, if they have already been reported through the Beneficiary Portal and approved by the respective body. This includes only small content changes and changes in the administrative information for which the Lead partner has sent notification to the JS. Procedure of modification of the Subsidy contract is described in chapter 8;
- **Other issues** suggestions, comments, difficulties or problems encountered during the project implementation, solutions, partnership relations, etc. This section is very important for Managing Authority's feedback for suggestions and improvements.

> Monitoring and Coherence

This section provides information about achievement of the project's output indicators from the start till the end of the project.

- Output indicators allow measuring the achievement of the quantitative targets presented in the Application Form, by the provision of indicators in aggregated form since the beginning of the project. Please, note that the list from the initial PPR should be complemented with information for each reporting period.
- Parts as Cross-border character, Project coherence with applicable national/regional/EU programmes, Project partnership cooperation, Horizontal themes, Cross-border impact and Sustainability are obligatory only for the final report. Nevertheless, LP may express its opinion during the project implementation, which will be useful practice in preparing for the final PPR.

6.2. Assessment of the PPR

JS is responsible for checking and approval of the project reports. The main objectives of assessment of the PPR include verification of the progress of the project, timely implementation of the activities and extent of the achievement of project's output and their correspondence to the Application form.

The JS perform documentary check of the PPR according to the information presented by the LP. If some information related to the PPR is not correctly/clearly described, the JS may return the PPR for correction/clarification.

In case of investments activities performed during the reported period, the JS officers may proceed with on-the-spot visit.

	The Lead partner should take into account, that the MA will reimburse the requested funds only in case the respective PPR is accepted and approved by the JS.	
NB!	Costs for project implementation are eligible, if the project partner submits together	
	with PPR supporting documents, giving evidence for implementation of activities.	
	Required documentation depends on nature of activities.	

Generally, the required documents for specified activities are presented below:



Version 4 / March 2022

Page 46 of 91

TYPE OF ACTIVITIES	SOURCE OF VERIFICATION
Seminar, conference	- Agenda;
(organization)	- Participants (registration list, signed by the participants);
	- Photos (hall, participants, lectors, programmme/project visualization);
	- Presentation (with the name, title and signature of the lectors);
	- Copies of materials given to participants;
	- Feed-back for response, with recommendations and assessment from participants;
	- Public announcement or invitations;
	- Service acceptance documents (if execution of tender procedure is required);
	- Financial documentation, related to the above.
Seminar, conference	- List of participants;
(participation)	- Report of the PP's representative;
	- Photo of the representative (in front of the agenda or other space of the seminar which gives sufficient information on the participation, programmme/project visualization);
	- Uploaded information for the seminar on project/beneficiaries web site/s ;
	- Certificate(s) (if applicable);
	- Financial documentation, related to the above.
Training	- List of participants, full name, address, contact (phone, e-mail) name of the organization they represent;
	- Training programme;
	- Training materials;
	- Feed-back for assessment of training;
	- Report from training and summary of feedback;
	- Photos from the training with programmme/project visualization;
	- Photos of provided catering/coffee breaks;
	- Press publications with programmme/project visualization .
	- Service acceptance documents (if execution of tender procedure is required).
Exhibition	In addition to the seminar participation:
(participation)	- Plan of the hall;
	- Plan of the stand;
	- Photos of the stand (the visibility plaque has to be visible on the photo).
Online events	- In case an event or part of it is organised online without the physical presence of the participants at a certain place, except for the sources for



Version 4 / March 2022

Page 47 of 91

TYPE OF ACTIVITIES	SOURCE OF VERIFICATION
(seminars, conferences,	verification described above for the regular events, the following sources of verification should apply as well:
trainings, meetings,	- E-mail invitations and received confirmations;
etc.)	- Data for access to the virtual event (meeting ID, access link, list of participants etc.);
	- Software log of the event;
	- Screenshots taken during the event, indicating clearly date and number of particiipants;
	- Audio/video recording (if possible);
	- List of participants (names and e-mails);
	- Feedback from participants (in case of participation of target groups);
	- Any other suitable for the purpose evidences.
Application for trade	- Copy of the registration form;
mark or patent	- Certificate;
	- Financial documentation, related to the above.
Tests	- Report on tests results;
	- Certificate;
	- Financial documentation, related to the above.
Web-site	- Screenshot;
	- Web site counter results, including launch of the site;
	- Service acceptance documents (if execution of tender procedure is required);
	- Financial documentation, related to the above.
Publications, advertisement	- Copy of the publication with programmme/project visualization, including the first page of the magazine and the header of the page and the page self, where the publication is located;
	- Financial documentation, related to the above.
Advertisement (non-	- Photos of the advertisement;
publication)	- Video/Audio Material with programmme/project visualization;
	- Financial documentation, related to the above.
Internal carried tasks	- Reports on progress and related physical outputs;
	- Drafts;
	- Elaborated strategies, plans and etc.;
	- Technical documentations (test results, photos from tests, etc.);



Version 4 / March 2022

Page 48 of 91

TYPE OF ACTIVITIES	SOURCE OF VERIFICATION
Working meetings	- List of participants, full name, address, contact (phone, e-mail) name of
	the organization they represent;
	- Detailed agenda;
	- Photos;
	- Report from meeting.
External experts	- Report for tasks completed;
	- Service acceptance documents (if execution of tender procedure is required);
	- Copies of elaborated materials;
	- Protocol for put-in-work.
Supply of equipment	- Document for procurement, including Final Acceptance Certificate;
	- Statement/Certificate of origin for equipment/supplies;
	- Inventory lists;
	- Available equipment, stamped as described hereinafter
	- Photos.
Supply of promotion	- Document for procurement, including Acceptance Certificate;
materials	- Copies from the elaborated material (where the necessary Programme visual elements are printed);
	- Photos made during the acceptance of promotional material.
Technical	- Correspondence between competent parties of the construction process;
documentation for	- Permissions, Environmental Impact Assessment (if applicable);
works	 Documents issued by Works Supervisor – statements, protocols for works completed, supervision reports, copy of the required protocols for construction;
	- Documents for acceptance of site by Committee and Use Permits;
	- Publicity measures;
	- Photos with programme/project visialisation;
	- Photos from the site of the completed construction activities with commemorative plaque for programme/project's visualization.

7. Financial Management of the project

This section provides information and guidelines for the Beneficiaries about the requirements for financial management and control of project expenditures. The financial management of the project is based on the Lead partner principle.

The "Lead partner" principle

Page 49 of 91

The Lead partner (LP) is responsible for sharing out the tasks among partners and it is entirely their responsibility to ensure that these tasks are completed as stated in subsidy contract and the partnership agreement. Therefore, the financial control responsibility of the LP is restricted to:

- control that the implementation of the project and the expenditures made are in accordance with the activities in the Subsidy Contract and the Partnership Agreement;
- control that the expenditures made by the PPs are verified by a FLC.

Project partners must be aware that in case of an appeal procedure, the reimbursement of funds for the total project is to stop for further clarifications and taking a final decision by the MA.

7.1. Organization of Bank Account and Bank Statement

The Lead partner must open a **separate EUR bank account,** which shall be used only for the payments related to the project.

The details of the bank account and the obligatory requirements towards the bank accounts under the Programme are the following:

- Holder of the project account is the LP, who signed the respective Subsidy Contract;
- The account must be denominated in the currency, required by the MA in the Guidelines for Applicants, namely in EUR;
- The respective Bank Office should be mentioned;
- The IBAN;

- The Bank Identification Code (BIC/SWIFT).

The interest accrued under the bank account(s) of the project should be reported in the financial report with the Request for final payment. A Certificate or Reference from the bank regarding the interest accrued under the account for the contract implementation period has to be attached to the Request for final payment.

In case that under a project more than one bank account has been used, the LP must report all the interest accumulated under all the accounts by submitting the respective documents.

In case of change of the bank account under the project, the LP must inform immediately the MA and justify the need of this change as well as submit all the necessary account details for the new account *(Annex 1).*

The Programme does not require that the Lead partners perform all payments from the project's account in Euro (they can perform payments from a different account, denominated in BGN for example). The Programme requires that there is traceability of the performed operations and organizing of analytical accounting for the purposes of the project.

7.2. Validation of expenditure by first level controllers

The reimbursement of the expenditures for the execution of the contract is based on verifications by First Level Controllers (FLC Controllers).

The reported expenditures by the PPs will be checked and validated by the controllers designated by

Page 50 of 91

the MA or NA.

The MA/NA does not assign First Level Controller for the project partners from the Bulgarian/Macedonian side whose expenditures for the reporting period are below 2500 euro. The respective expenditures will be declared in a subsequent Request for FLC, which complies with this requirement for minimum spending requested for verification as well as provisions of the Subsidy contract, including the fixed term of 10 working days for submitting the IR after each reporting period. As an exception, the request for verification of expenditures for the last reporting period can be submitted not later than 45 (forty five) calendar days after the end of the project implementation period. The IR will also be rejected if attached documentation is not properly sorted by type and relevance in the corresponding BP sections and submitted according to the "Annex 15 User manual-BP". Different documents have to be scanned separately and organised in thematic folders. E.g. in the procurement section - tender dossier, offers, evaluation, contract, ext. In the invoice section - invoice, accounting, payment, proofs.

The controllers will carry out the first level control (FLC). The FLC reviews 100% of all declared project expenses. The FLC entails the following checks:

- verification of the delivery of the products and services;
- verification of the soundness of the expenditure declared;
- verification of the compliance of such expenditure with the Programme, EC and national rules.

Expenditure will be validated by Bulgarian/ Macedonian Controllers within a period of 45 days from the date of submission of the Request for First Level Control (Annex 4).

However, the LPs are accountable to the JS, the MA and the CA for all the project costs. Therefore, the LPs are responsible for the project financial management and the operation of the control systems. The LP must check all the documents of the requests for payment, ensure that the expenditure of each partner is directly linked to activities as agreed in the Application Form/Subsidy Contract and verify that the expenditure of each partner has been validated by the controller.

The process of First Level Control is as follows:

Step 1

Each Bulgarian/ Macedonian Project Partner (including the Lead Partners) should fill in an information concerning the expenditures during the reporting period in the Beneficiary portal on the Programme web site. All relevant primary accounting documents and other documenst as: invoices, other accounting documents, technical documentation for delivery of the products, services and works, sub-tender procedures dossiers, in case there are expenditures related to sub-contracting, i.e. tender dossier, information for all the participants in the conducted sub-tendering procedures as well as the chosen sub-contractors, shoud be uploaded in Beneficiary portal by respective PP. After the end of the reporting period LP submits Request for First Level Control (Annex 4), to the MA within the deadline specified in the Subsidy contract. The request could be sent by the respective Project Partner, if such rights are delegated by the LP.

The LP/PP may request verification of expenditures on a six months basis after the starting date of the project implementation period. As an exception the LP/PP may request verification of expenditures on a quarterly basis after the starting date of the project implementation period, provided that at least one

Version 4 / March 2022

Page 51 of 91

of the following conditions is satisfied: the total amount of the expenditures made during the quarter is at least 15 % of the total amount of the operation, or the total amount of the expenditures made during the quarter by some of the project partners is at least 15 % of the total amount of the budget of the respective project partner/s.

Submission of the Request for FLC and the related documents should be done through the Beneficiary portal on the Programme web site or on a hard copy. When reporting through the BP, the day of submission is considered the day of properly submitting the invoice report (status "locked") with the request for FLC attached in the system. In case of hard copy the LP should submit Invoice Report with the attached financial report, list of contracts (originals, signed by the legal representative of the PP/LP) and all supporting documents (hardcopy) to the MA/NA. In this case all the supporting documents must be stamped with "true copy of the original" on every stage. The hard copy receives date upon receiving of the dully signed request for FLC, which is considered the date of submission.

All annexes and supporting documents (invoices, technical documentation for delivery of the products, services and works, tender procedures dossier, pictures etc.) should be the original documents scanned in pdf format. The scanned documents have to be structured in folders according to the corresponding expenses per budget lines. The tender dossiers should also be structured in separate folder for each procedure and sub-folders - tender dossier, offers, evaluation, contract, exc.

In case there is no expenditures incurred within the specified period the respective PP prepares and submits to the LP a **declaration for lack of expenditures**. The declarations are part of the documents submitted by the LP to MA via BP or on a hard copy. The preparation and submission of the declaration concerns the LP as well if applicable.

Step 2

The Bulgarian/ Macedonian FLC Controller performs a complete check of the expenditures reported by the Bulgarian/ Macedonian PP/LP on the basis of the invoices and/or accounting documents of equivalent probative value. The FLC Controller verifies the delivery of the products and services co-financed, the soundness of the expenditure declared, and the compliance of such expenditure with Community rules, Programme rules and relevant national rules. The check is performed "on desk" and/or "on-the spot" (if applicable). When performing "on-the spot" a control check - list is completed and signed by respective first level controller and a legal representative of the beneficiary, or a project team member. Scanned original of the completed control check list is sent to the beneficiary via BP and attached at "on-the-spot" section of MIS, along with pictures / proofs for "on-the-spot" findings.

If in the process of validation a lack of documents, shortage in the documents submitted or necessity of presenting additional documents concerning the relevant request for first level control is found by the controller, he/she sends a request to the beneficiary to present the necessary documents within a period of 5 days. The requests for additional information and the relevant answers are submitted via the beneficiary portal or on a hard copy and are noted in the CVE.

Step 3

After verification, the Controller issues the "**Certificate for Validation of Expenditures**" (CVE) to the project partner (via BP or on a hard copy). In addition the controller completes the respective FLC

section in the "Invoice Report" with the attached "Financial report" and the "List of contracts" (Annex 5) which is issued by the project partner.

The "Invoice report", including the "Financial report" and the "List of conracts" must be verified, signed and dated by the FLC.

Step 4

In due time after the verification of the FLC officer, each project partner has to inform the LP that verification procedure is finished and the CVE, the Invoice report, financial report, list of contracts and signed declarations for VAT status (only for Bulgarian partners) and lack of double financing and revenue ("Verification package") are present at the Beneficiary portal. In case of hard copy the respective PP has to submit the "Verification package" to the LP.

The LP is responsible for checking whether the expenditures, presented by the partners, are verified by the controllers and whether the verification, received from them, gives the necessary confidence for it to verify before the MA that the expenditures, declared for reimbursement, are eligible and lawful.

Step 5

After receiving the information and documents by other PPs for executed FLC the Lead partner has to summurise the information from all partners and to prepare an agregated Request for Payment - Annex 6 (one request for the entire project). The aggregated Request for payment must include the expenditures for all project partners for the respective reporting period. If some of the project partners have not made any expenditure during the respective reporting period he/she should declare that to the LP in writing. The LP submits this declaration to the MA together with the Request for payment. The Request for payment also should be filling in on-line in the electronic fields available on the Beneficiary portal and is to be sent by the LP to the MA through the portal. The procedure is descript in p. 7.3.

During the verification process the controller may identify some problems, which could be classified as irregularity or infringement of the applicable law and to provide the partner with recommendations for correction. The project partner has to consider the findings and recommendations by the FLC controller and to undertake measures to correct the gaps identified. "Corrective measures" do not concern already verified documents or results which have to be done on the previous stage, but it concerns the future implementation of the project. Where the recommendations are not clear or abstractive, the project partner should contact the JS / MA for consultation.

In case of disagreement with the findings of the FLC controler during the verification process, the LP/PP may send to the MA/NA an "Appeal Declaration" (Annex 7) together with Request for Payment (RP - Annex 6).

Each "Appeal Declaration" must be accompanied by detailed justification and additional supporting documents (if needed).

Additionally, during the verification process the MA may request additional documents and clarifications by LP and may initiate on the spot check, if necessary.

7.3. Submission of Request for payment

Version 4 / March 2022

Specific types and schedule of payments to LP are determined in terms of the Subsidy Contract. Three types of payments are foreseen:

• Advance payment;

- Interim payments;
- Final payment.

The amount of advance payment, which is provided by the MA to Lead Partner is up to 20% of the EU and the Bulgarian national co-financing, as part of the Subsidy Contract.

For soft projects, the MA transfers it in one installement after receiving requiest for advance payment.

For investment projects, MA transfers advance payment in two instalments, i.e. 10% of the total amount of the Subsidy Contract after it enters into force and receiving a request for advance payment, and the rest 10% of the total amount of the Subsidy Contract after one of the project partners awarded a sub-contract for investment activity and receiving a request for advance payment and a copy of the notification letter to the successful tenderer or a copy of contract for investment activity.

In all cases, the LP must send a request for advance payment to the MA no later than 45 days after the Contract enters into force.

MA transfers the amount of advance payment to the LP within 20 (twenty) calendar days after receiving request for advance payment. Interim/final payments are to be executed by the MA within 45 (fourty-five) calendar days after receiving request for interim/final payment.

As a general rule the advance payment is deducted from the verified expenditures reported in the Request for final payment. In case the balance between the verified eligible costs and the amount of advance payment is positive, MA will initiate final payment. In case the advance payment exceeds the verified total eligible costs, the MA will send to the Lead partner "Request for recovery of funds" in accordance with the terms and conditions of the Subsidy Contract.

The total amount of the advance and interim payments of an operation cannot exceed 80% of the total value of the subsidy. Nevertheless the total amount of the advance payment and interim payments per project partner cannot exceed 100 % of the project partner's total budget amount stipulated in the Application form. After the payments reached the 80 % of the subsidy, starts the covering of the advance payment with the verified expenditures (partially or entirely) and the MA informs the LP that the verified expenditures are paid with the advance payment. When the advance payment is fully covered with the verified expenditures the MA continues with the payment of the verified expenditures.

Unlike the advance payment, where validation of expenditure is not applicable, interim and final payments are based on costs actually incurred by the beneficiaries. The Request for payment should be submitted to the MA not later than 5 (five) working days from the date of receipt of the documents proving verification of expenditures by the First level Controller/s for all project partners with performed FLC check for the reporting period.

Before submitting the Request for Payment, in compliance with the Article 72 of the Regulation (EC) No. 1303/2013 and in accordance with Guidelines regarding the certifying of expenditures issued by the Bulgarian Minister of Finance, **the LP shall verify the following:**

- the project activities are implemented in accordance with the principles of sound financial management;

- the payment request includes only expenditure, which is verified by the controllers, which is eligible and which is actually incurred by the partners for the implementation of the operation approved, in accordance with the contract, signed with the Managing Authority;
- the progress of the operation (financial and physical) complies with the provisions of the contract with the Managing Authority;
- the activities under the operation are duly documented. All accompanying documents, referring to the expenditure and the checks of the operation, shall be and will remain at the disposal of the European and the respective national controlling authorities, including the Audit and the Certifying Authority under the Programme for a period of five years after the date of the notification by the MA for verified amounts under the request for final payment;
- the First level controls, audits and/or inspections performed do not establish any weaknesses or omissions in the management of the operation approved, or, if such are established, there is a commitment for their rectification, including an approved timeline of corrective measures;
- the expenditure declared in the present Request for payment is not subject to double funding from other funding sources and has not been included in any other previous requests;
- the total amount, accumulating the expenditure, declared for reimbursement, does not exceed the respective operation budget lines;
- all certificates on validation of expenditures presenting the expenditure of the Project Partners in this Request for payment are attached in original paper/electronic version officially signed by the designated controllers;
- the information included in the Project Progress Report, Request for payment and its Annexes are true and correct.

In 5 (five) working days period of receiving the documents from the partners the LP fills in on-line the electronic fields of the Request for advance/interim/final payment in the Beneficiary portal and sends it together with signed and stamped Annex 6 to the MA. **Together with the Request for interim/final payment, LP has to submit through the BP or on a hard copy the following annexes** (collected from all project partners):

- Certificate(s) for Validation of the Expenditure by the FLCs;
- Copy of the First Level Control Designation Certificate(s) only for Macedonian partners;
- Project partners' Invoice Reports with the attached financial report and list of contracts (Annex 5);
- Financial Identification Form for the LP (bank account details) (Annex 1);
- Declaration VAT status (Annex 11) only for Bulgarian partners;
- Declarations for lack of double funding and revenue of the project (Annex 12) by each of the partners who reports expenditures. The Declaration has to be included in the respective request for payment;

- Declaration of staff employment (Annex 16) by each of the partners who reports staff costs as a flat rate. The Declaration has to be included in the respective request for payment;
- Appeal Declaration (against the FLC validation certificate, if applicable (Annex 7).

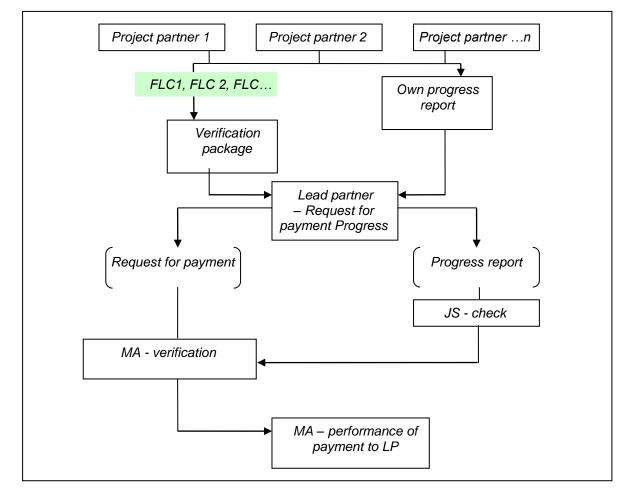
Before submission of the request for payment to the MA the LP can request consultation from JS on correctness and completeness of the documents.

Additional requirements concerning the preparation and completion of the Request for payment:

- The amounts for each partner of the Request for payment (Validated eligible expenditures per project partner) must comply with the verified costs by the First level Controllers. Accordingly, the total amount requested of the Request for payment must include the sum of all verified costs of the partners minus 15% national co-financing for the Macedonian partners. The amounts in each field of this document should be carefully calculated and indicated;
- 2. The Reporting period inspected by the Controllers as well as the Project duration period should comply with the dates specified in all relevant documents. Project duration and reporting period should be filled in correctly;
- 3. Aggregate amounts of each budget line written in the Invoice report and Financial report must be comparable and correctly calculated;
- 4. Office and administrative costs (BL2) must be included in the invoice report and financial report of each project partner as a global sum on the basis of the flat rate percentage, indicated in the respective budget. This also applies to the Staff cost (BL1) when they are reimbursed as a flat rate;
- 5. When reporting the costs associated with currency exchange and completing cost amounts in the electronic fields of the Invoice report, the official exchange rate of the currencies of the European Commission must be used (see section 7.7 "Exchange rates").

LP submits to the FLC/ MA all documents listed in the flowchart through the Beneficiary portal.

Page 56 of 91



Flowchart - process of requesting payment

In order to receive funds from MA the LP, before preparation of the Request for payment, should send a Progress report to JS, as described in <u>section 6 "Reporting</u>". The reimbursement of funds under the respective Request for payment shall be carried out only after approval of the respective Project progress report by the JS.

The LP should take into account that the Programme will reimburse requested funds only if its corresponding PPR is accepted and approved by the JS.

7.4. Reimbursement of Funds to the Lead Partners

When submitting the Request for Payment, the LP has to be aware of the steps and the estimated timeframe of the reimbursement of Funds. The following procedure applies for the reimbursement of funds to the LP:

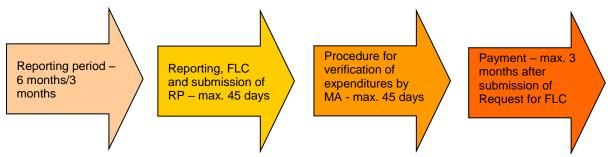
- The LP submits the Request for Payment to the MA within the deadlines given in the Subsidy Contract;
- The reimbursement of funds to the LP will be initiated by the MA within the deadlines given in the Subsidy Contract;
- The LP may be requested to clarify/revise Request for Payment during the verification

process. If the Request for Payment is rejected by MA the expenditures can be included in the Request for payment for the next reporting period;

- Payments by the MA will be made after the National Authority transfers national co-financing to the project partner/s from the Republic of North Macedonia and LP sends the bank statement for the transaction;
- The reimbursement of funds will be performed by the MA after the verification process. In case the EU balance of the programme single bank account handled by the Certifying Authority does not cover the amount to be reimbursed, the reimbursement process will be suspended till the transfer of the EU contribution from the EC is credited to the Programme single bank account. In this case, the MA notifies the LPs for the amount of the verified expenditures. The MA transfer the amounts subject of payments after the necessary funds are ensured in the programme bank account.
- The verified expenditures subject of payment will be transfered by MA in bank account of the LP opened exclusively for the project. The LP is responsible to transfer the respective funds to each project partner according to the approved request for payment and within the deadline given in the Partnership Agreement.
- It's recommended for beneficiaries to respect specified limit of (80%) concerning allocation of funds at the budget level, unless otherwise agreed.

7.5. Timeframe of reimbursement of Funds to LP

LP and the PPs have to consider the timeframe of the reimbursement of Funds when preparing the time plan of their project activities. The following flowchart presents the procedures described in the following section with the indicative timeframe:



Balance payment shall be made after the approval of final PPR.

7.6. Eligibility of expenditure

> Value added tax (VAT) – only for Bulgarian Beneficiaries

The expenditures cover VAT, being eligible or non-eligible / ineligible. It is regulated in Art. 43 of the Regulation 447/2014, and Guidance Letter № NF-5/28.07.2014 of the Minister of Finance of the Republic of Bulgaria.

In the Guidance letter there are instructions regarding the terms "eligible VAT" and "ineligible VAT" in relation to the implementation of the projects/contracts under EU-funded programmes. The basic

PROJECT IMPLEMENTATION MANUAL

Version 4 / March 2022

Page 58 of 91

principle is as follows – if a Beneficiary has the right to reimburse the VAT by the state budget, then the amount of the VAT is ineligible expenditure for the Programme. If the Beneficiary has no right to reimburse the VAT from the state budget then the amount of the VAT is eligible expenditure for the Programme, provided that it is included in the project budget.

Each Beneficiary is responsible for the correct classification of the VAT expenditures as either eligible or ineligible expenditure based on the Instructions of the Letter ref No NF-5/28.07.2014.

NB!
When beneficiaries are VAT registered, the Declaration on VAT status must be accompanied by Annex 1 to the Instructions of the Minister of Finance of the Republic of Bulgaria (Guidance Letter № NF-5/28.07.2014) on the treatment of VAT as eligible expenditure. A scanned copy of the Certificate of registration under VAT law should also be enclosed (if the organization is VAT registered). When VAT is irrecoverable according to the VAT law and it is recoverable under the project, the documentation should be accompanied by the scanned copies of VAT Register of purchases.

> Value added tax (VAT) – only for Macedonian Beneficiaries

VAT is not eligible expenditure for Macedonian beneficiaries. In order to start the procedure for exemption from payment of value added tax for the official needs of the project, after signing of the subsidy contract the beneficiary has to registered the project in the Secretariat for European Affairs – Government of the Republic of North Macedonia. Upon receipt of the Certificate of Registration in the CDAD (issued by SEA), the project beneficiary should obtain tax identification number for the project from the Public Revenue Office – Regional Office in Skopje. Procedure for project registration in the Secretariat for European Affairs – Sector for coordination of EU funds and other foreign assistance and in the Central Donor Assistance Database (CDAD) and procedure for obtaining tax identification number for the project from the Public Revenue Office – Regional Office – Regional Office is available on the following web: http://www.sep.gov.mk or link: http://www.sep.gov.mk/content/?id=97#.XMAg_OgzaUk

> No double funding in the declared expenditures is allowed

With every Request for payment (Annex 6) it is necessary for all project partners that have declared expenditures to ensure that these expenditures have not been funded by other national or community source (Annex 12).

All the primary accounting documents should possess the obligatory requisites according to the respective legislation.

NB! Every invoice or similar accounting document subject to verification must contain obligatory text, identifying the specific project: the number and name of the project (for the expenditures related to the project preparation – the project name and/or the number of the call for proposals) and detailed information regarding the supplied products or services – quantity, type and unit prices.

If a single invoice is used for claiming expenditures on more than one budget line as per the Subsidy Contract, then the invoice or its attachments should have the expenditures divided as per the division in the budget (for example: hall rent, equipment rent, coffee breaks, etc.).

If this information cannot be mentioned in the document, one of the following can be done:

- The document is glued to a white sheet of paper and the above attributes are written afterwards;
- A protocol can be prepared to accompany the invoice, which states the number, date and amount from the invoice while pointing out the event for which the expenditure is relevant and all the attributes described above.

> Project revenue

In case of projects generating revenues in the implementation stage, the revenues have to be declared and reduced by the net revenue of the operation directly generated during its implementation. Net revenue means cash in-flows directly paid by users for the goods or services provided by the operation, such as charges borne directly by users for the use of infrastructure, sale or rent of land or buildings, or payments for services, minus any operating costs and replacement costs of short-life equipment incurred during the corresponding period. For the purposes of the net revenue calculation, any payment received by the beneficiary arising from contractual penalties as a result of a breach of contract between the beneficiary and a third party or third parties or that has occurred as a result of the withdrawal of an offer by a third party chosen under public procurement rules (the 'deposit') shall not be considered as revenue and shall not be deducted from the eligible expenditure of the operation.

During the project implementation phase, each beneficiary, generating revenue under a project, should keep detailed, timely, adequate and traceable information concerning the generated revenues.

Specific eligibility rules related to the expenditures are described in the guidelines for applicants. Furthermore, the eligibility rules set out in the subsidy contract should be followed strictly.

7.7. Exchange rates (EU and local)

The amount in the Invoice report shall be converted into Euro by the project partners using the monthly accounting exchange rate of the Commission for the month during which the expenditures were submitted for verification to the first level controller.

The approved EU exchange rate for EUR into local currency is determined on a monthly basis at the beginning of each month. During the course of the project, funds held in the project EUR account will be exchanged and transferred to the local currency account. When buying goods/services for the grant project, you should be aware that exchange rates differences will occur. This is because banks use a rate based on the daily exchange rates as set by the country's national bank for conversion of EUR in local currency.

However, the EU uses a different exchange rate than your bank is using. The EU exchange rate is determined on a monthly basis and is on average slightly higher than the local rate at the beginning and slightly below the local at the end of the month. The currency exchange differences are not eligible project costs.

You can find the EUR currency exchange rate at: http://ec.europa.eu/budget/inforeuro/index.cfm?fuseaction=countries&Language=en

Information on the exchange rate is updated every first day in the month to come.

7.8. Audit trail and accounting system of the partners

The Bulgarian partner follows all the rules and regulations in accordance with the
EU regulations and the applicable legislation of the Republic of Bulgaria.

NB! The partner from the partnering country follows all the rules and regulations in accordance with the EU regulations and the applicable legislation of the partnering country.

> Audit Trail

Partners must ensure that all accounting documents linked to the project are available and that they are filed separately in order to be easily identified as relating to the project. It is the LP's responsibility to ensure an adequate audit trail which implies that the Lead partner has an overview of:

- Who was paid;
- What was paid;
- The date on which payment was made;
- The person who carried out the verifications;
- The location where the relevant documents are stored.

The LP must ensure that all project partners keep the documents linked to the project in an ordered and safe manner at least five years after the date of the notification by the MA for verified amounts under the request for final payment.. The filed documents can be either the originals or the certified as original copies. For the purpose PPs may create a flow chart/short description of control system in their organization.

The following list gives an overview of the documents that should be available for financial control and audit purposes:

- Approved Application Form;
- Subsidy Contract;
- Partnership Agreement;
- Relevant project correspondence (financial and contractual);
- Documents attesting the FLCs' validations on partners' expenditure;
- Invoice Report with the attached financial report and list of contracts;
- Bank account statements/proof of payment for each invoice;
- Declaration of each partner to keep up the necessary and qualified project staff for the successful implementation of the project activities;
- Nomination of the project team members administrative order or letter;

- Copies of all contracts with external experts and/or service providers;
- Documents relating to procurement, information and publicity (including photos);
- Proof for delivery of services and goods: studies, brochures, newsletters, minutes of meetings, translated letters, participants' lists, travel tickets, etc.

Accounting System

The LP and PP must maintain regular and exact analytical accounts for the project implementation using an appropriate accounting system with double-entry book-keeping. These systems can be either an integrated part of the ordinary accounting system of the Beneficiary or an addition to this system.

This system must function in accordance with the accounting policy and rules, in force in both countries, respectively. The accounts and the expenditures, related to the project must be easy to identify and check. This could be done either through the use of separate analytic accounts for the project or through guarantees that the expenditures for the project activities can be easily identified and traced to and inside the regular accounting systems of the Beneficiary. The accounts must show detailed information related to project expenditures as well as the interest rates, paid on the granted funds.

7.9. Financial and accounting documentation of the project

- Budget the budget of each project is part of the signed Subsidy Contract. The MA defines in the Applicant's Guide and the Application Form the format and the structure of the budget. The Beneficiary shows the percentage of own contribution (if any) in the budget form. The own contribution is regulated in the Applicant's Guide. The controller should check the adherence to this percentage as well. The documentation of the own contributions respects the same requirements as described in this Manual.
- Invoice report with the attached financial report and list of contracts invoice report is a list of all financial and accounting supporting documents which proofs the declared expenditures for the reporting period. Each supporting document has to be written in the fields of the invoice report with its number, date, amount, date of payment etc., according the name of respective field. There is a part in the Invoice report which has to be filled by the First level Controller during the process of verification of expenditures. The financial report follows the structure of the project budget with the respective budget lines and sub lines. The financial report presents the financial progress of the project for the reporting period and cumulative. The "List of contracts" presents information about the concluded contracts with subcontractors and the amount of expenditures included in the respective request for payment. The information filled in this section by the project partners concerns the concrete reporting period. The last part of the List of contracts has to filled-in by the MA.
- Accounting documentation all expenditure is recorded at the accounting system of the beneficiary, in order to be recognizable either in a separate accounting system or there is sufficient accounting coding subject to national accounting rules. All the financial and accounting documentation must be prepared /issued in accordance with the stipulations of the respective state accounting and VAT regulations. The list bellow presents the basic documents for respective reporting costs:

Version 4 / March 2022

Page 62 of 91

Financial and accounting documentation (non-exhaustive list) to be provided by the Beneficiaries to the controllers

Interreg - IPA CBC

BL 1	STAFF COSTS	
Aco	counting and Financial documents	Other documents/conditions for eligibility of expenditure
- Em appointr an empl - Job respons - Admini team. - Pays probativ - Proo employe - Data system,	f of payment of salaries and the er's contribution. from the working time registration e.g. time sheets which cover 100% of	Staff costs are related to activities which the partner organization would not carry out if the project was not undertaken. The project staff members could be hired on full-time or part-time for the project. The staff costs include salary payments fixed in the employment/work contract, an appointment decision (in the case of natural persons working for the partner organization under a contract other than an employment/work contact), or by law. Any other costs directly linked to the salary such as employment taxes and social security including pensions as long as they are fixed in the employment document and they are in accordance with the legislation and standard practices in the country and/or organization.
actual w on the proj employee project worked - In cas based of hours or docume	vorking time and providing information number of hours spent per month on ect (signed by the employee and the er), in case of part-time work on the based on flexible number of hours per month or hourly rates. se of part-time work on the project on hourly rates calculated using 1,720 r pro-rata of 1,720 hours (if applicable): nt showing the documented annual (or applicable) gross employment cost	Expenditure for holidays and sick leave are eligible for full time employment. For part-time employment with fixed percentage of time worked per month, holidays and sick leave are also eligible and shall be declared proportionally. Holidays and sick leave are not eligible for part-time assignments with a flexible number of hours worked per month and assignment on an hourly basis. The appointment of the staff by the project partners has to be done in accordance with the European and national legislation. The proper appointment of
based o of signat - Other proving	n the latest available data at the time ture of the Subsidy Contract. documents requested by FLC-ers the staff costs.	 the project team is the sole responsibility of the project partners themselves. In the beginning of the project implementation each project partner must present: a declaration that in the project implementation period he will keep up the necessary and
partners	e is eligible option only for project where all team members will be full	 qualified project staff for successful implementation of the project activities; a nomination of the project team members – internal order, a letter, etc.
ume em	ployed under the project. In any other	- In case staff costs are not eligible for financing

PROJECT IMPLEMENTATION MANUAL

Version 4 / March 2022

Page 63 of 91

cases the eligible option is the real cost The flat rate percentage remains the same for the entire project implementation. No check of the documentary evidences related to the staff costs will be performed by the First level controller. The amount of the staff costs to be reimbursed will depend on the amount of the direct costs spent and verified by the FLC. An administrative order/a letter for nomination of the project team members shall be provided to the Controller on request.	for the given project partner according to national eligibility rules, staff costs shall not be declared on flat rate basis to the project (i.e. the eligibility of expenditure does not depend on the form of reimbursement)	
BL 2 OFFICE AND ADMINISTRATIVE COST	TS	
Accounting and Financial documents	Other documents/conditions for eligibility of expenditure	
The Office and administrative costs must be reported as a flat rate on the basis of the concrete percentage of the staff costs, envisaged in the budget of the respective project partner. This percentage remains the same for the entire project implementation. The amount of the office and administrative costs, which could be reported, depends on the amount of the staff costs spent during the reporting period. No check of the documentary evidences related to the office and administrative costs will be performed by the First level controller. The amount of the office and administrative costs to be reimbursed will depend on the amount of the direct costs spent and verified by the FLC.	The eligible expenditures under Budget line 2 include expenditures for rent of office (specifically for the purpose of the project), overheads (expenses covering electricity, heating, water, telephone, internet, other utilities), consumables (expenses covering paper, pens, CDs, folders, toners etc.), bank charges - expenses for opening and administrating the bank account where the implementation of the project requires a separate account to be opened (only for the Lead beneficiary) and charges for transnational financial transactions (for all beneficiaries), and maintenance costs (expenses for postal services, cleaning, security, insurances, business cards, coffee/biscuits for small project meetings). The proper spent of the office and administrative costs is the sole responsibility of the project partners themselves.	
BL 3 TRAVEL AND ACCOMMODATION COSTS		
Accounting and Financial documents	Other documents/conditions for eligibility of expenditure	
1) Travel Costs, including train tickets; bus tickets; airplane tickets; parking fees; car/ mini-bus travels (expenditure for fluel/kilometer, insurances for cars, green cards, motor way taxes, vignettes, etc.); rent of vehicle for the operation; medical	A description of the activities performed and the results obtained from the business trips has to be reported by the project team member;Invitation letter, List of participants, Minutes of meeting, pictures or other document as proof of the realization of the business trip;	



Version 4 / March 2022

Page 64 of 91

 insurances for project team members. 1.1) Traveling by bus/train/airplane/public transport: Business trip order and report; Calculation of travel expenses; Airplane boarding cards; Tickets; Invoice / protocol issued by the travel agency for the value of the Airplane ticket; Invoice and Cash receipt for paid transport; Bank statements; Accounting records. 1.2) Traveling by own or rented car Business trip order and report; Calculation of travel expenses; Route-sheets/driver's sheets containing the following information: distance, fuel price, average fuel consumption, tollroads, vignette, health insurance, etc.; Protocol determining the consumption rate of the used vehicle and the passed distance together with invoices certifying the exact amount of funds spent on fuel; Invoices/ receipts for parking fees, insurances for car, green cards, motor way taxes, vignettes, medical insurances; Accounting records. 	The business trip documentation must be prepared in accordance with the respective national legislation and with the limits pointed out in the Guidelines for Applicants. Personal vehicles or vehicles of the organization cannot be rented for the purposes of the project activities.
 2) Daily Allowance – only for project team members: Business trip order and report; Bank statements; Accounting records. 3) Accommodation Costs – only for project team members: Business trip order /certified/ and reports; Invoice and cash receipt/payment order for the accommodation; Cash disbursement notes/reports on advance payments; Bank statements; Accounting records. 	A description of the activities performed and the results obtained from the business trips has to be reported by the project team member Invitation letter, List of participants, Minutes of meeting, pictures or other document as proof of the realization of the business trip (if applicable); The daily allowances expenditures for in-country and out-of-country travels have to be calculated in accordance with the national rules of the respective country. The accommodation expenditures cannot exceed the limits determinated in the Guidelines for Applicants. The business trip documentation must be prepared



Version 4 / March 2022

Page 65 of 91

	in accordance with the respective national legislation.
BL 4 EXTERNAL EXPERTISE AND SERVIC	ES COSTS
Accounting and Financial documents	Other documents/conditions for eligibility of expenditure
 Rent of hall for events: Tender documentation (if applicable); Contract; List of participants, agenda, pictures and other documents proving realization of activity – to be provided for each day of the event; Invoices and cash receipt notes/payment order/bank statements; Accounting records. 	Tender procedure has to be conducted according to the PRAG rules, if required.
 2) Rent of audio/video equipment for events: Tender documentation (if applicable); Contract; List of participants, agenda, pictures and other documents proving realization of activity – to be provided for each day of the event; Invoices and cash receipt notes/payment order/bank statements; Accounting records. 	Tender procedure has to be conducted according to the PRAG rules, if required.
 3) Travel for events: 3.1) Rent of vehicle (car, van,minibus, bus, etc.): Tender documentation (if applicable); Contract; Protocol and other documents proving realization of activity; Invoices and cash receipt notes/payment order/bank statements; Accounting records. 3.2) Ticket costs (bus, train, airplane): Airplane boarding cards; Tickets; List of participants, agenda, pictures and 	Tender procedure has to be conducted according to the PRAG rules, if required.

PROJECT IMPLEMENTATION MANUAL

Version 4 / March 2022

Page 66 of 91

 other documents proving realization of activity; Invoice / protocol issued by the travel agency for the value of the Airplane ticket; Bank statements; Accounting records. 	
4) Cataring for events (asffee breeks	Tender procedure has to be conducted according to
4) Catering for events (coffee breaks, refreshments, lunches and dinners for	
participants in the events):	the PRAG rules, if required. Expenditure for alcoholic beverages and cigarettes
- Tender documentation (if applicable);	cannot be paid under the project. In case such
- Contract;	expenditure is made by the project partners, it will
- Agenda where must be indicated that	be considered ineligible and will not be reimbursed
coffee breaks/refreshment/ lunches and	to the partner.
dinners for participants in the event have	
been provided;	
- List of participants, pictures and other	
documents proving realization of activity-	
to be provided for each day of the event	
and for each expenditure (e.g. lunch,	
dinner) – separate pack of pictures &	
proofs;	
- Acceptance protocol;	
- Invoice, payment documents, bank	
statements;	
- Accounting records.	
5) Accommodation for participants in the	Tender procedure has to be conducted according to
events:	the PRAG rules, if required.
- Tender documentation (if applicable);	The accommodation expenditures cannot exceed
Contract;Agenda; list of participants, pictures and	the limits determinated in the Guidelines for Applicants.
other documents proving realization of	
activity;	
- Invoice, payment documents, bank	
statements;	
- Accounting records.	
6) Preparation of materials for events -	Tender procedure has to be conducted according to
invitations, agenda, presentations etc.:	the PRAG rules, if required.
- Tender documentation (if applicable);	Elaborated materials should contain visibility
- Contract;	elements, according the Programme rules.
- Acceptance protocol;	
- Invoices and cash receipt notes/payment	
 order/bank statements; Copy of the prepared materials; 	

PROJECT IMPLEMENTATION MANUAL

Version 4 / March 2022

Page 67 of 91

 Accounting records. A copy of each delivered item and a picture of all delivered materials, clearly showing their quantity. 	
 7) Consumables for events – paper, files, folders, cases, CDs, etc.: Tender documentation (if applicable); Contract; Acceptance protocol; Invoices, cash receipt notes, payment orders, banks statements; Accounting records; A copy of each delivered item and a picture of all delivered materials, clearly showing their quantity. 	Tender procedure has to be conducted according to the PRAG rules, if required.
 8) Purchase of advertising materials – pens, key chains, CDs, USBs, hats, bags, note books, folders, etc.: Tender documentation (if applicable); Contract; Acceptance protocol; Invoices, cash receipt notes, payment orders, bank statements; Accounting records. A copy of each delivered item and a picture of all delivered materials, clearly showing their quantity. 	Tender procedure has to be conducted according to the PRAG rules, if required. Copies of the respective materials should be kept by the project partner. All advertising materials must comply with the Programme visibility rules in order the respective expenditures to be considered eligible.
 9) Elaboration, design, translation of advertising materials: 9.1) Information materials concerning project documents, project events, meetings, implementation provisions, etc.; 9.2) Brochures, leaflets informing about the project implementation and results; 9.3) Manuals and guidelines related to the project; 9.4) Design of project logo; 9.5) Design and printing of advertising items with logo of the project or with logo of the Programme (pens, key chains, CDs, USBs, hats, bags, note books, folders etc.). Tender documentation (if applicable); Contract; 	Tender procedure has to be conducted according to the PRAG rules, if required. Copies of the elaborated/ designed/translated materials should be kept by the project partner. All advertising materials must comply with the Programme visibility rules in order the respective expenditures to be considered eligible.

PROJECT IMPLEMENTATION MANUAL

Version 4 / March 2022

Page 68 of 91

 Acceptance protocol/ report by the Contractor; Invoices,cash receipt notes/payment order/bank statements; Accounting records. 	
 10) Publications in mass media – press, radio, TV: Tender documentation (if applicable); Contract; Acceptance protocol/ certificate/ report by the Contractor; Invoices,cash receipt notes/payment order/bank statements; Accounting records. 	Tender procedure has to be conducted according to the PRAG rules, if required. Copies of the publications in print/electronic media and broadcasting in radio/TV should be kept by the project partner. All publications must comply with the Programme visibility rules in order the respective expenditures to be considered eligible
 11) Consultancy, studies, designs, website development, etc.: Tender documentation (if applicable); Contract; Acceptance protocol/ report by the Contractor; Invoices,cash receipt notes/payment order/bank statements; Accounting records. 	Tender procedure has to be conducted according to the PRAG rules, if required. Reports on methodology applied and on the results of the researches/studies conducted. Reports, research, analysis, studies and other written documents must be in accordance to the EU requirements for visualization and should have information for the author and year of issue. The web site developed under the project must also comply with the Programme vidsibility rules.
 12) Interpreters, lecturers, trainers, moderators, etc.: Tender documentation (if applicable); Contract; List of participants, agenda, pictures and other documents proving realization of activity – to be provided for each day of the event, clearly showing the envolvement of each expert hired; Acceptance protocol/ report by the Contractor; Invoices,cash receipt notes/payment order/bank statements; Accounting records. 	Tender procedure has to be conducted according to the PRAG rules, if required.
13) Other, including organisation or participation in online events (seminars, conferences, trainings, workshops, working meetings, etc.):	Tender procedures have to be conducted according to the PRAG rules, if required. For expenditures related to online events, additionally document and provide in the Invoice

PROJECT IMPLEMENTATION MANUAL

Version 4 / March 2022

Page 69 of 91

 Tender documentation (if applicable); Contract; Invoices, receipt notes/payment order/bank statements; Accounting records; Software subscription / license (if applicable for online events) 	report: - e-mail invitations and received confirmations; - data for access to the virtual event (meeting ID, access link, etc.); - software log of the event; - screenshots taken during the event, indicating clearly date and number of participants; - list of participants (names and e-mails); - audio (if possible); - video recording (to be kept by the beneficiary and/or uploaded in cloud service with provided link in the beneficiary's report); - any other suitable for the purpose evidences.
BL 5 EQUIPMENT AND WORKS	
Accounting and Financial documents	Other documents/conditions for eligibility of expenditure
 1) Small scale construction: Tender documentation (if applicable) Contract, Bill of Quantity (BoQ); All guarantees provided for in the special conditions of the works contract; Certificates/ protocols for the implemented works according to the national legislation; Invoices, payment order,bank statements; Accounting records; Document which certifies the posting of all assets purchased under the project, and their existence into in the organization's balance sheets, where they remain after the finalization of the project. 	Tender procedure has to be conducted according to the PRAG rules. Detailed and exhaustive documentation of the implemented tender procedureshould be kept by the project partner – invitation letter and/or other documents related to publication of the tender, tender dossier, evaluation report and other evaluation documents, offers submitted by the participants in the tender procedure, etc. Local Act – permission for use of the construction according to the National legislation for construction works. Statement of the beneficiary confirming the existence of the performed construction works, their consistency with the provisions of the contract and the measures taken regarding the provisions of the contract and the measures taken regarding the requirements for publicity and transparency of all activities financially supported by the EU; All guarantees provided for in the special conditions of the construction and supervision contracts; Copy of the final report of the Construction supervisors according to the relevant national legislation (for BG LP/PP - according to art. 168, par.6 of the Bulgarian Territory Structure Act).

PROJECT IMPLEMENTATION MANUAL

Version 4 / March 2022

Page 70 of 91

2) Supply:

- Tender documentation (if applicable);
- Contract;
- Acceptance protocol, containing the type of the supplied equipment, exact number of the delivered items, their trade marks, models and serial numbers;
- Inventory lists
- Warranty card for the purchased equipment;
- Declaration/ certificate of origin containing the type of the supplied equipment, exact number of the delivered items, their trade marks, models and serial numbers;
- Invoices, cash receipt note, payment orders, bank statements;
- Document which certifies the posting of all assets purchased under the project, and their existence into in the organization's balance sheets, where they remain after the finalization of the project;
- Accounting records;
- Document which certifies the posting of all assets purchased under the project, and their existence into in the organization's balance sheets, where they remain after the finalization of the project.

BL 6 PROJECT PREPARATION

Tender procedure has to be conducted according to the PRAG rules. Detailed and exhaustive tender documentation of the implemented procedure should be kept by the project partner invitation letter and/or other documents related to publication of the tender, tender dossier, evaluation report and other evaluation documents, offers submitted by the participants in the tender procedure, etc.

Equipment that will not be used by the project partners or the project target group after the project completion and if the economic lifetime of the equipment (respectively the period of depreciation) is longer than the project duration, only the depreciation costs for the period of project duration are eligible. The depreciation rate has to be in line with national rules. Depreciation is charged proportionally for each relevant period for which a periodical report is required and prepared. The full value of depreciated costs on equipment in relation to the total project duration cannot be charged as total amount for one particular period.

Only the proportionate sum of the depreciations costs according to the use of equipment for the project is eligible. The amount (percentage used and time duration) has to be properly clarified (auditable).

The depreciation costs of equipment can never exceed the purchase price of the equipment.

BL 0 FROJECT FREFARATION	
Accounting and Financial documents	Other documents/conditions for eligibility of
	expenditure
Project preparation- meetings between	The starting date for eligibility of project preparation
partners, consultancy, elaboration of	expenditures for the Bulgarian beneficiaries is the
technical documentation (incl. feasibility	starting date of the programme period (January 1,
studies, detailed design, technical	2014), and for beneficiaries from Republic of North
drawings, etc.), elaboration of project	Macedonia the starting date for the eligibility of
proposal and application form, translation	expenses for project preparation is the date after
of documents, taxes and other charges:	the date of the submission of the Programme
- Tender documentation (is applicable);	(September 22, 2014) to the EC.
- Contracts;	The expenditures for project preparation must be
- Acceptance protocols;	carried out before or on the date of submission of



Version 4 / March 2022

Page 71 of 91

 Invoice and cash receipt notes/payment order/bank statements; 	the project proposal at the latest. The expenditures for project preparation must be
- Insurance policies (for insurance	requested for reimbursement and verified only in
- insurance policies (ioi insurance	requested for reinbursement and vermed only in
transactions involving members of the	the first reporting period of the respective project
project team);	partner.
- Accounting records.	In case of sub-contracting project preparation
	activities, PRAG rules must be observed in order for
	the costs to be eligible for reimbursement under the
	Programme.

8. Modification of Subsidy contact

The Subsidy Contract determines the rights and obligations of the Lead Partner and the Managing Authority. The approved Application Form and the Partnership Agreement signed between the Project Partners are integral part of the Subsidy Contract. The Subsidy Contract explicitly provides information concerning project implementation period. During the project lifecycle, due to the certain reasons, some modifications/changes might be necessary concerning the project implementation bases and conditions, defined in the Subsidy Contract.

According to the clauses of the Subsidy Contract all modification to the contract must be duly justified. Some of the modifications are subject to the Joint Monitoring Committee's approval and will be operated by an addendum to the contract. The Addendum enters into force on the day of its registration in the Registry system of MA, following the signing by both parties, except the case the addendum confirms modifications in the national/European applicable legislation with impact on the implementation of the contract - when the modifications become effective from the date the respective legal acts become effective.

In some cases described in the text below, the Lead Partner may make changes in the Subsidy Contract with the approval by the Managing Authority or notification to the Joint Secretariat and without signature of addendum.

The LP is advised to contact the JS before submission of the Request for modification/notification in order to clarify the case.

NB!	Only the Lead Partner may initiate a change by sending respective request for modification to the Managing Authority or notification to the Joint Secretariat. The	
	Request for contract modification must be accompanied by the required supporting documents listed below.	

The LP fills in the electronic form of the Request for modification/ or prepares Notification letter and submits it via the Beneficiary portal. The Request for Contract Modification must clearly describe and justify the reasons for requested modification.

	The Request for modification of the Subsidy Contract can be submitted to the MA at
NB!	least 30 days before the addendum is intended to enter into force. This will give the
	MA the sufficient time for launching the procedures for JMC approval of the

PROJECT IMPLEMENTATION MANUAL

Version 4 / March 2022

Page 72 of 91

Request for modification. Additionally, the LP should strive to submit the any Request for contract modification at least 60 days before expiration of the project implementation period. Otherwise the request may be rejected.

8.1. Modifications concerning the project's content

In case a modification of project's content is required, the partners have to assure that all the objectives and outputs defined in the Application form will be achieved and delivered by the project. The procedure to be followed in case of content change depends on the significance of the modification.

> Modifications requesting approval by JMC and signature of addendum

Modifications in the project altering the approved objectives or outputs of the project always need the approval of the JMC, as well as signature of an Addendum to the Subsidy Contract. Such modifications/changes are possible only in "force majeure" circumstances or in case of existence of objective circumstances, which make it impossible to achieve the project's objectives or outputs.

The LP should immediately contact the JS in case of problems, which would affect the project's objectives or outputs in order to clarify the situation and procedure to be followed. The LP is obliged to inform the MA in written form about planned significant changes with clear justifications of the reasons for such changes before their implementation.

The official procedure of request for modification includes the following documents to be submitted by the LP to the MA:

- "Request for Contract Modification" (Annex 8), clearly describing and well justifying the reasons for such a modification - scanned document signed by the LP legal representative uploaded in BP;
- *"Revised Application Form"* filled in on-line in the BP;
- Other documents annexed to the Subsidy contract that should be revised in accordance with the proposed modification (if applicable) – scanned documents uploaded in BP.

The Managing Authority may request additional documents proving existence of "force majeure" circumstances or objective circumstances, which make it impossible to achieve the project's objectives or outputs.

The submitted request will be evaluated by the MA and, if acceptable - will be put forward for decision to the JMC. In case of approval, an **Addendum to the Subsidy Contract** will be signed by the contracting parties. Although the expenditures related to the modified activities and outputs are eligible already from the date of the JMC decision, those costs can be validated only after the Addendum of the Subsidy Contract enters into force.

The MA is entitled to withdraw from the Subsidy Contract and reclaim the contribution already transferred in case the project cannot be fully implemented by carrying out the planned activities, the planned outputs and results.

> Modifications requesting notification to the JS

In case of modifications of the approved project which will not affect the project's objectives and outputs and will not jeopardize the successful completion of the project, a written notification to the JS is required to be sent through the beneficiary portal. The LP is obliged to clearly describe and justify each of such changes in the notification.

The official procedure of request for such modification includes the following documents to be submitted by the LP through the beneficiary portal:

- "Notification letter" containing explanation of requested modification/s scanned document stamped and signed by the LP legal representative uploaded in BP;
- "Revised Application Form" filled in on-line in the BP, including all requested changes;
- Other supporting documents (if applicable) scanned documents uploaded in BP.

The LP will be informed by the JS via the beneficiary portal whether the respective change is acceptable.

Although, these types of changes do not require signature of an Addendum, the LP have to contact the JS before the change is implemented in order to clarify the situation.

Examples: Small changes of project activities (time, place or content); changes in technical specifications changes in the positions of the project team, etc.

8.2. Administrative changes

Modifications concerning the administrative part of the project (change of bank account, contact details, address for communication, legal representative, changes in the persons part of the project team, etc.) require only notification to the MA/JS within 15 (fifteen) days following the change.

8.3. Modifications concerning the partnership

All modifications concerning the partnership always need the approval of the JMC, as well as Addendum to the Subsidy Contract.

In case a partner intends to leave the project, or the partnership decides to debar/replace partner(s), the LP is obliged to inform immediately the JS before the change is implemented in order to clarify the situation and make sure that the right procedure is followed.

The LP has to assure that following the change(s) in the partnership the project still fulfils the requirement for partnership of the Programme and the general character (objectives and outputs) of the original project is not altered. The partner leaving a project will remain fully responsible and liable for all activities carried out and outputs delivered by them until the date of withdrawal/replacement.

In case a partner leaves the project without replacement by another, then the withdrawn partner's activities (including the remaining budget) shall be distributed between the rest of the partners.

In case of replacement of a partner, the new partner shall take all (or part of) the responsibilities of the withdrawn partner (including activities and remaining budget). When the new partner takes part of the responsibilities under the project, the rest of the activities and the respective budget shall be distributed between the rests of the partners.

NB! Amendment of partnership by replacing the partner with another partner / taking over of the partner's activities by the other partners within the investment projects,

PROJECT IMPLEMENTATION MANUAL

Version 4 / March 2022

Page 74 of 91

in which the investment object is ownership / lease of the withdrawn partner, is not allowed.

Amendment of partnership may be requested while having in mind the following conditions:

- By changing the partners, the cross-border character of the project must not be altered;
- The new partner must be relevant for the partnership according to the objectives of the project;
- All partner/partners have to consent to the proposed modification;
- All partner/partners have to consent to continue the project implementation;
- The causes of partner/s replacement must be real and objective;
- The new proposed partner/s must meet the eligibility conditions stipulated in the Guidelines for Applicants;
- The newly proposed partner(s) must have financial, technical and administrative capacity, as well as human resources in order to fulfil the activities under the project;
- The new partnership must meet eligibility conditions set in the Guidelines for Applicants;
- Replacement of partner(s) within the project must not alter or modify either the general objective or specific objectives of the project, or its outputs.

The official procedure of request for modification includes the following documents to be submitted by the LP to the MA:

- *"Request for Contract Modification"* (Annex 8), clearly describing and well justifying the reasons for such a modification scanned document signed by the LP legal representative uploaded in BP;
- "Declaration of Withdrawal" of the partner leaving the project (Annex 8.1) scanned document signed by the legal representative of the affected PP uploaded in the BP, or "Written Decision of the Partnership" debarring a partner, including the exact date of withdrawal (until which date the expenditures of the leaving partner will be eligible for co-financing) scanned document signed by the legal representatives of all PPs uploaded in BP;
- *Revised "Application Form",* defining the new division of work by the modification of the work plan and the budget accordingly filled in on-line in the BP;
- *New "Partnership Agreement"* scanned document signed by the legal representatives of LP and all other project partners uploaded in the BP;
- *New "Co-financing Statement(s)"* of the affected partner(s) scanned document per each affected PP signed by the legal representative of the respective PP uploaded in the BP.

In case of request for replacement/introducing of partner(s), the documents proving eligibility and financial, technical and administrative capacity of the new partner(s) as required in the Guidelines for Applicants have to be submitted.

The modification can be implemented only after it is approved by the JMC. In case of approval of the request, an **Addendum to the Subsidy Contract** will be signed by the contracting parties.

Although the expenditures related to the activities and outputs of the modified contract are eligible

Version 4 / March 2022

Page 75 of 91

already from the date of the JMC decision, those costs can be validated only after the Addendum of the Subsidy Contract enters into force.

Changing the Lead Partner, being a contracting party and main responsible for the whole project and partnership towards the Programme, is a serious and substantial change of the project. Consequently, changing of the Lead Partner has to be formalized with signing of new Subsidy contract. The replaced Lead Partner is fully responsible and liable for the project activities and deliverables until the date of withdrawal from which date the new Lead Partner takes over the full responsibility and liability for the project. Simultaneously, having in mind that through the implementation of whole of the activities, proposed in the Application form, the project should gain one common purpose, the achieving of the original proposed indicators is engagement of the new LP.

The MA is entitled to withdraw from the Subsidy Contract and reclaim the contribution already transferred in case the project would not fulfil the requirement for the partnership of the Programme due to the change in the partnership.

8.4. Extension of implementation period

All modifications concerning the extension of the implementation period **always need the approval of the JMC**, **as well as Addendum to the Subsidy Contract**.

	Extension of the project implementation period can be granted only once during the		
	whole project implementation period. The new project implementation period		
ND!	cannot exceed the maximum project duration for the respective specific objective		
	set in the Application package.		
	NB!		

The LP should immediately notify the JS in case the project implementation is in such delay that the main project activities can not be accomplished during the project implementation period of the Subsidy Contract and the achievement of the project objectives could be precarious.

The LP has to submit the following documents to the MA:

- *"Request for Contract Modification"* (Annex 8), clearly describing and well justifying the reasons for such a modification scanned document signed by the LP legal representative uploaded in BP;
- *"Revised Application Form"* reflecting the changes in the project implementation period filled in on-line in BP.

The submitted request will be evaluated by the MA and, if acceptable - will be submitted for decision to the JMC.

In case of approval of the Request for contract modification, an **Addendum to the Subsidy Contract** has to be signed by the contracting parties before the original end date of the project.

8.5. Budget changes

> Budget reallocation between project partners

All modifications concerning budget reallocation between project partners' budgets always need the

approval of the JMC, as well as Addendum to the Subsidy Contract.

Changes between partner's budgets are allowed **within the limit of 20% of the partner's budget**. The changes have to be agreed upon by all other partners and of the Lead Partner, only after previous approval by the JMC, as long as the maximum amount of funding awarded remains unchanged and the major issues of the operation are not affected.

	The 20% limits shall not be considered separately for each single budget change.	
	That means that the amount of each new reallocation between project partners'	
NB! budgets is cumulated to the total amounts of previous reallocations u		
	cumulated amounts of such reallocations reach 20% of the changed partner's	
	budget.	

The LP has to submit the following documents to the MA via BP:

- "Request for Contract Modification" (Annex 8), clearly describing and well justifying the reasons for such a modification scanned document signed by the LP legal representative uploaded in BP;
- "Budget modification table" (Annex 8.2) uploaded in BP;
- "Revised Application Form" with modified budget filled in on-line in BP;
- New "Co-financing Statement" of the affected partner/s scanned document per each affected PP signed by the PP legal representative uploaded in the BP.

In case of approval of the request, an Addendum to the Subsidy Contract will be signed by the contracting parties.

The modification requested can be implemented only after it is approved by the JMC. Although the expenditures related to the modified partners' budgets are eligible already from the date of the JMC decision, those costs can be validated only after the Addendum of the Subsidy Contract enters into force.

Budget reallocation between budget lines

NB! Budget reallocation between budget lines of more than 20% of the smaller budget line is not allowed.

The budget reallocation(s) between budget lines in a limit of 20 % of the smaller budget line can be made with the previous approval of the Managing Authority, before the the expenditures to be made, and as long as the maximum amount of funding awarded remains unchanged, and the major issues of the operation are not affected.

NB!	The 20% limits shall not be considered separately for each single budget change of the respective budget line. That means that the amount of each new reallocation		
ND:	between budget lines is cumulated to the total amounts of previous reallocations until the cumulated amounts of such reallocations reach 20 % of the original amount of the respective budget line.		

Page 77 of 91

As reference basis, the original division of expenditure between budget lines, defined in the approved original Application Form, remains for the whole implementation period of the project. The calculation is based on adding always the positive (+) value of the reallocated amount to the total sum of previous reallocations in comparison to the original budget plan.

The LP has to submit the following documents to the MA via BP:

- "Request for Contract Modification" (Annex 8), clearly describing and well justifying the reasons for such a modification scanned document signed by the LP legal representative uploaded in BP;
- "Budget modification table" (Annex 8.2) uploaded in BP;
- "Revised Application Form" with modified budget filled in on-line in BP.

The modification will become effective **ONLY AFTER WRITTEN APPROVAL** by the MA.

> Budget reallocation inside a budget line

Changes inside a budget line, between budget sub-lines, can be made with the previous approval of the MA, before the expenditures are carried out and as long as the total amount of the budget line remains unchanged and the major issues of the operation are not affected.

The LP has to submit the following documents to the MA via BP:

- "Request for Contract Modification" (Annex 8), clearly describing and well justifying the reasons for such a modification scanned document signed by the LP legal representative uploaded in BP;
- "Budget modification table" (Annex 8.2) uploaded in BP;
- "Revised Application Form" with modified budget filled in on-line in BP.

The modification will become effective **ONLY AFTER WRITTEN APPROVAL** by the MA.

> Inclusion of own co-financing

Due to unforeseen circumstances, any project partner may include own co-financing for any of the envisaged activies in order to reach their successful implementation, as long as the maximum amount of funding awarded remains unchanged and the major issues of the operation are not affected.

The LP has to submit the following documents to the MA via BP:

- *"Request for Contract Modification" (Annex 8),* clearly describing and well justifying the reasons for such a modification scanned document signed by the LP legal representative uploaded in BP;
- "Budget modification table" (Annex 8.2) uploaded in BP;
- *"Revised Application Form" with modified budget* filled in on-line in BP;
- *New "Co-financing Statement" of the affected partner/s* scanned document per each affected PP signed by the PP's legal representative uploaded in the BP.
- Other relevant documents uploaded in BP;

In case of approval of the request, an Addendum to the Subsidy Contract will be signed by the

Page 78 of 91

contracting parties.

Interreg - IPA CBC

0

The modification requested can be implemented only after it is approved by the JMC. Although the expenditures related to the modified partners' budgets are eligible already from the date of the JMC decision, those costs can be validated only after the Addendum of the Subsidy Contract enters into force.

Summary table of types of project changes

	PROCEDURE		
TYPE OF PROJECT CHANGE	MA Approval/Notification	JMC Approval	
Project content changes			
Modifications in the project altering the approved objectives or outputs	n.a.	 Submission of Request for Contract Modification by LP to MA; Evaluation of the Request by the MA; Submission of the Request to the JMC for approval; JMC decision; Addendum to Subsidy Contract 	
Modifications of the approved project which will not affect the project's objectives and outputs and will not jeopardize the successful completion of the project	 Submission of Notification to the JS by LP; The JS does not object / objects to the modification. 	- n.a.	
Administrative changes	- Notification to the MA/JS	n.a.	
Partnership changes			
Partnership changes	- n.a.	 Submission of Request for Contract Modification by LP to MA; Evaluation of the Request by the MA; Submission of the Request to the JMC for approval; JMC decision; Addendum to Subsidy Contract. 	
Extension of implementation period	<u>t</u>		
Extension of the implementation period	- n.a.	 Submission of Request for Contract Modification by LP to MA; Evaluation of the Request by the MA; Submission of the Request to the JMC for approval; JMC decision; Addendum to Subsidy Contract. 	
Budget changes			



Version 4 / March 2022

Page 79 of 91

Budget reallocation between project partners up to 20 % of the partner's budget to be changed	- n.a.	 Submission of Request for Contract Modification by LP to MA; Evaluation of the Request by the MA; Submission of the Request to the JMC for approval; JMC decision; Addendum to Subsidy Contract.
Budget reallocation between budge	et lines	
Reallocation up to 20% limit	 Submission of Request for Contract Modification by LP to MA; Letter for approval or rejection of the Request by the MA. 	- n.a.
Budget reallocation inside a budge	t line	
Budget reallocation inside a budget line	 Submission of Request for Contract Modification by LP to MA; Letter for approval or rejection of the Request by the MA. 	- n.a.
Inclusion of own co-financing	- n.a.	 Submission of Request for Contract Modification by LP to MA; Evaluation of the Request by the MA; Submission of the Request to the JMC for approval; JMC decision; Addendum to Subsidy Contract.

9. Monitoring and audit of the project

9.1. Monitoring of the projects

The overall monitoring at project level will be carried out by the JS. The major source to monitor the implementation and progress of the contracted projects is the progress reports and on the spot visits.

9.2. On the spot visits

In order to assess progress in implementation of activities, their impact, quality and compliance with prescribed rules and procedures (including the expenditures) the JS will perform **at least initial visit / meeting and final visits** to all contracted projects during their implementation period. In cases of

Version 4 / March 2022

Page 80 of 91

serious problems occurred during the project implementation the **ad hoc visits** may also be performed by experts of the MA, NA and the JS.

Monitoring visits can take place either at the premises of the LP/PP, or at the places of construction works.

During the visits two main instruments of monitoring are always applied – documentation check and interviews.

The minimum set of documentation for different types of activities to be checked includes:

Type of activities	Sources of verification		
Service activities	Tender documentation, service contract, correspondence, reports/deliverables, invoices, publications, invitations, agenda, list of participants, minutes of meeting/s. In addition, for 'training' services - invoices for venue, rent of equipment, food and accommodation, contracts with trainers (if applicable), training programme, attendance lists (for each day of training), training materials/presentations, questionnaires to the participants, issued		
	certificates (if applicable), photos.		
Supply activities	Tender documentation, supply contract and its annexes, correspondence, invoices by the supplier, delivery and acceptance protocols, certificates of origin, guarantee cards, publicity measures, photos of the equipment delivered, inventory lists (if applicable).		
Works activities	Tender documentation for selection of subcontractor, works contract, correspondence, protocols for works completed, copy of the supervision report, copy of the required protocols in construction, permission/certification for right of use, other permits, Environmental Impact Assessment (if applicable), invoices, publicity measures, photos.		

Important!	For all main project events (press conferences, seminars, exhibitions, concerts, official opening of constructed/renovated sites and etc.) the beneficiaries should
	invite JS to participate in the project implementation phases as an observer - in writing 10 days before the events.

Ex-post on the spot visits after contracts' completion

Ex-post on-the spot visit control could be carried out in 5 (five) years after completion of each individual contract and achievement of the results aiming the establishment of compliance and functionality of the gained assets as well as secured sustainability of project's results.

Depending on the specific case the JS/MA may formally inform the Beneficiary, by letter in appropriate term, for the upcoming monitoring visit in order to ensure his presence and assistance. In some cases the monitoring visit may be carried out ad-hoc without prior notification. During the monitoring visit a comparison must be made, based on the following issues (which are not limited):

In case of investment activities carried out:

- Description (location) of the object, scope of the constructed/reconstructed facilities, number of

Version 4 / March 2022

Page 81 of 91

rooms/premises and surrounding places renovated; maintenance of the executed construction objects, etc.;

- Verification of the executed construction works for compliance with the approved drawings and related technical documentation;

- Verification if the constructed/reconstructed facilities are being used for the purposes of the project as it has been described in the Application form of the contract;

- Description of the office and other equipment purchased under the project; check if the equipment is used for the purposes of the project as it has been described in the Application form of the contract;

- Description of the trade mark, model, registration number, serial number of the electronic equipment purchased;

- Verification of all original documentation related to the project implementation;

- Verification of the availability and maintenance of information labels/boards/plaques/signs (if applicable), operational web site/s and any other publicity and visibility products and facilities.

In case of "soft measure" projects:

- Description of the activities carried out;

- Assessment if the specific deliveries from the project are properly used and applied by the targeted Beneficiaries and/or wider audience (there should be clear evidences for applying of all project outputs);

- Verification of all original documentation related to the project implementation.

9.3. Audit of the project

The audits performed by the Audit Authority or by external auditors on behalf of the Audit Authority are the so called "second level audits". In general, these audits include sample checking of the CVEs already issued by the controllers against the supporting documents and other relevant information at the premises of the Lead Partner and/or Project Partners in order to verify the accuracy and validity of the CVs, checking of the project documentation and audit trail, the accounting of project expenditure. In the interest of a successful auditing the LP has to make available all documents required, to provide necessary information and to give access to its business premises.

10. Information and publicity

10.1. Overall information

This section has been developed with the purpose of clarifying and streamlining the new requirements in the field of information and publicity, to be fulfilled by the projects implemented under the Programme during the 2014 – 2020 programming period.

The purpose of the project communication activities is raising awareness about the social importance of the project and dissemination of its results, while underlineing the financial support from EU Funds.

Page 82 of 91

In other words, it is necessary that a project and its results are appropriately advertised to the public while underlining the fact that the project has been financially supported by the EU through the Programme. In order to achieve the best project visibility results the Beneficiaries are strongly advised to develop a project Communication Plan (detailed information in Annex 9).

Two general notions are reflected in this section's provisions:

• Communication: a shared responsibility

The responsibility for Programme information and publicity efforts is shared by the Programme management bodies (which ensures general communication about the Programme) and the Beneficiaries (Lead partners and other Partners), who are responsible for promoting the projects and their results. In other words, information and publicity at Programme level are delivered by the Managing Authority (MA), respectively the Joint Secretariat (JS), with the help of the National Authority and information and publicity at project level are delivered by the Lead partner and the project partners.

All project partners must be involved in communicating the project results.

• Transparency

Full transparency must be ensured with regard to the project activities and to how the EU funds have been used. The Managing Authority is responsible for the publication, electronically or otherwise, of the list of Beneficiaries, the names of the operations, the start and end dates of operations, operations' locations, operation summaries and the amount of public funding allocated to the operations, including the Union co-financing rate. Beneficiaries shall be informed that acceptance of funding is also an acceptance of their inclusion in the published list of Beneficiaries. The MA/JS shall also be authorized to publish other information about the project, if considered relevant.

10.2. Legal framework

The section has been developed in accordance with the following documents:

- Regulation (EU) No 231/2014 of the European Parliament and of the Council of 11 March 2014 establishing an Instrument for Pre-accession Assistance (IPA II);
- Commission Implementing Regulation (EU) No 447/2014 of 2 May 2014 on the specific rules for implementing Regulation (EU) No 231/2014 of the European Parliament and of the Council establishing an Instrument for Pre-accession assistance (IPA II);
- Regulation (EU) No 1303/2013 of the European Parliament and of the Council of 17 December 2013, and specifically Annex XII: Information and Communication on Support from the EU Funds.

More detailed practical guidelines (including templates) concerning the basic information and publicity measures to be taken are provided by the European Commission in the COMMUNICATION AND VISIBILITY MANUAL FOR EU EXTERNAL ACTIONS, available here: http://ec.europa.eu/europeaid/node/17974.

In relation to the harmonized branding of the European Territorial Cooperation and the new Interreg logo, the Interreg Brand Design Manual, related to full brand intergration as adopted by the

Version 4 / March 2022

Page 83 of 91

Programme, has been used for setting the rules regarding the use of the Programme logo is available at the our web site (section "Documents"): <u>http://www.ipa-cbc-007.eu/documents</u> and in section "Calls for Proposals – Second Cal - Implementation stage": <u>http://www.ipa-cbc-007.eu/implementation-stage-0</u>

In addition, the Joint Secretariat had developed the "Communication and Visibility Guidelines" which offers detailed advice on the project information and publicity rules and many practical advice based on the experience from the previous programming period. The "Communication and Visibility Guidelines" are available as Annex 10.

The present section will be amended for any changes in the applicable European and national legislations and graphic models/standards.

10.3. General requirements for the information and publicity activities

The project communication activities are a strategic tool for the purpose of raising awareness about the social importance of the project and dissemination of its results. Furthermore, they also have to underline the financial support from EU Funds as per Implementing Regulation (EC) 447/2014.

All information and publicity activities aiming at the general public must include all or at least a specific combination of the following elements, depending on the type of activity and the specific instructions described below:

- 1. **The European Union flag**, printed in accordance with the graphic standards established in Annex I of Regulation (EC) 1828/2006 and a reference to the European Union;
- The Programme logo of the Interreg-IPA CBC Republic of Bulgaria-Republic of North Macedonia Programme, CCI number 2014TC16I5CB006 (which makes reference to the Instrument for Pre-Accession Assistance, the term "Interreg" as the joint brand of European Territorial Cooperation and the specific Programme);
- 3. **The co-financing statement**: The project is co-funded by EU through the Interreg-IPA CBC Republic of Bulgaria– Republic of North Macedonia Programme;
- 4. The content disclaimer: This publication has been produced / This <website/account> was created and maintained / This <video/film/programme/recording> was produced with the assistance of the European Union through the Interreg-IPA CBC Republic of Bulgaria-Republic of North Macedonia Programme, CCI No 2014TC16I5CB006. The contents of this publication> / <website/account> / <video/film/programme/recording>are the sole responsibility of <Name of the author / Beneficiary> and can in no way be taken to reflect the views of the European Union or the Managing Authority of the Programme.

All project partners are equally responsible to make the general public aware of the social aim/impact of the project and to promote the fact that the European Union is co-financing the respective project. Specifically, the Beneficiary must clearly state that the respective project has been co-funded under the *Interreg-IPA CBC Republic of Bulgaria- Republic of North Macedonia Programme.* Failing to comply with the Programme Information and Publicity requirements by any project partner may impede FLC verification process, lead to financial corrections and endanger overall project implementation.

Version 4 / March 2022

Page 84 of 91

In order to avoid the risks related to the Information and Publicity rules, the Beneficiaries are advised to consult with the Joint Secretariat, and specifically the JS Communication officer, regarding all project information and publicity measures/actions. The Communication Officer reserves the right to give comments and recomendations to the Beneficiaries regarding the project information and publicity measures/action. However, the ultimate responsibility to implement the project according to the official Programme rules, including the Information and Publicity rules, is held by the project partners.

NB! The Beneficiary should take note of the fact that the results of the project have to be made available to the public free of charge.

The general reporting requirements included in the Subsidy contract are applicable to the information and publicity activities. The lead partner should coordinate all information and publicity measures among the project partners. This will help the promotion of important results and outcomes, which will facilitate further the sharing of knowledge and experience and future collaboration.

The EU flag

Symbolic description

The EU flag, also refered to as "EU emblem" and "EU logo", is the mandatory element for branding all EU financed activities and is the main element of the EU visual identity. The flag showing twelve golden stars that form a circle (on an azure background) is a symbol of the union of the peoples of Europe. The number of stars is fixed, twelve being the symbol of perfection and unity.



Detailed information about the geometry, the colours and other reproduction rules of the EU flag please refer to *the Communication and Visibility Manual for EU External Actions*, published on the following EU web site: <u>http://ec.europa.eu/europeaid/node/17974</u> and to the Annex 10 of this Manual.

Utilization

When the EU flag is reproduced it should be presented in its integrity. If there are other flags, symbols or images, they must be presented separately (and should not be incorporated in the EU flag). The EU flag must be at least as big as any other flag/logo that is included in the document/item.

The logo of the Interreg-IPA CBC Republic of Bulgaria- Republic of North Macedonia Programme

Version 4 / March 2022

Page 85 of 91

The Interreg-IPA CBC Republic of Bulgaria- Republic of North Macedonia Programme logo makes reference to the IPA fund and the joint brand of the European Territorial Cooperation Programmes – "Interreg". The term "Interreg" should not be confused with the specific INTERREG programmes from the previous programming periods. In the current programming period, 2014-2020, the term "Interreg" is used as the brand of the European Territorial Cooperation programmes which have joined the EU wide initiative for joint branding. Interreg-IPA CBC Republic of Bulgaria- Republic of North Macedonia Programme has adopted the initiative for harmonized branding of the European Territorial Cooperation programmes and the term "Interreg" is now inseparable part of the Programme name and the Programme logo.



The Programme logo also incorporates a small EU flag in the upper right corner. However, the fact that the Programme logo incorporates the EU flag in its design does not mean that using only the Programme logo is sufficient branding element in the project communication actions. The Beneficiaries must use both the Programme logo and the EU flag as a separate and unique branding element whenever possible. The Programme logo is not mandatory for small items used for promotional purposes (for example: pens, badges, key-holders, etc.), but, where possible, at least the Programme name (*Interreg-IPA CBC Republic of Bulgaria- Republic of North Macedonia Programme*) shall be included along with the EU flag.

When placed adjacent to each other or on the same row, the EU flag should have the same or larger height as compared to height of the Programme logo.

Due to the specific typographic design, the Programme logo should not be displayed with width smaller than 38,1 mm, as specified in the Interreg Brand Design Manual.

Minimum width: 28.1 mm

Minimum width: 38.1 mm

The Programme logo must always be displayed in its entirety, without any changes to the original proportions and colours. It is highly recommended that the Programme logo is displayed **on a white background.** Using the logo on a coloured background is possible if there is no alternative, but it has to be a very light background and, in such cases the EU flag always needs to have a white border around the rectangle if placed on a coloured background. The width of the border must be 1/25th of the height of the rectangle. More details about the correct use of the Programme logo are available in the "Communication and Visibility Guidelines", Annex 10.

When a publication on a project, co-financed under the Interreg-IPA CBC Republic of Bulgaria-Republic of North Macedonia Programme, displays both the EU flag and the Programme logo, the

PROJECT IMPLEMENTATION MANUAL

Version 4 / March 2022

Page 86 of 91

clarifying text should dispense not only EU, but also the Managing Authority of the Programme. The exact wording of the disclaimer is described in section 10.3

The co-financing statement

The co-financing statement is one of the basic visibility elements, along with the Programme logo and the European flag. The statement should be displayed on all printed materials aimed at the general public such as (but not limited to): brochures, leaflets, flyers, booklets, catalogues, posters, banners, billboards, folders, notebooks, newspaper advertisements and publications as well as various kinds of online publications. In other words, the fact that the project is co-financed by the EU through the Programme should be highlighted whenever possible and appropriate. The co-financing statement should be clearly visible on the promotional materials but it should also be mentioned verbally during public interviews, on promotional audio recordings such as radio advertisements and during public project events.

The <u>correct form</u> of the co-financing statement:

"The project is co-funded by EU through the Interreg-IPA CBC Republic of Bulgaria– Republic of North Macedonia Programme."

The content disclaimer

The mandatory text that should be included in all publications containing the European flag and the Programme logo is known as "the content disclaimer". The term "publications" refers to (but is not limited to): flyers, brochures, leaflets, catalogues, booklets, public reports, analyses, strategies, research papers, newspaper articles/advertisements/announcements and various kinds of online publications. The content disclaimer does not have to be displayed on the front cover of the printed materials such as brochures and is most commonly displayed on the inside or the back cover of such materials. The content disclaimer should also be featured on the project web site, to be visible at all times, on every web site page (in the web site footer for example). When used on a project web site, the word "publication" can be replaced with the term "web site" ("This web site has been produced with the assistance...").

The <u>correct form</u> of the content disclaimer:

"This publication has been produced with the assistance of the European Union through the Interreg-IPA CBC Republic of Bulgaria - Republic of North Macedonia Programme, CCI No 2014TC16I5CB006. The contents of this publication are the sole responsibility of <Name of the author / Beneficiary> and can in no way be taken to reflect the views of the European Union or the Managing Authority of the Programme."

10.4. Implementation of information and publicity activities

Each Beneficiary plans the information and publicity activities according to the specific goals and target groups of the particular project, but it is advisable these activities to include at least the following elements:

- development of the project web site or a social media page, which should be available to the public;
- publication of at least one brochure/ booklet/ leaflet or media publication, detailing the results

Page 87 of 91

of the project;

- organization of one final public event.

During the course of the project implementation, the Beneficiary must place information board/sign (with both EU flag and Programme logo) at the location where the operation activities are being executed.

It is strongly advisable that the beneficiaries keep a comprehensive photo archive of all the project activities, esspecialy public information and publicity activities. The best quality photograph should be used for production of project promotional materials, and should be provided to the Joint Secretariat for promotional purposes as well. Audio and/or video recordings of all public project events can also be used as an effective tool for promoting and formal reporting purposes. It is advisable to use professional photographic and audio/video recording services for project promotion purposes, whenever possible and appropriate.

Communication Plan

The Communication Plan should be an integral part of the projects' development and implementation from the very beginning, setting the provisions for promotion of the project by all project partners, in relation to all project activities.

Considering the basic principles of good governance of the CBC programmes and according to the EC recommendations, it is advisable a detailed communication plan to be prepared. The main purpose of this plan is to facilitate the Project management team in executing their function of general coordination of the overall project implementation activities. Therefore, the plan should be prepared by the Project management team at the beginning of the project implementation cycle. Since the plan is based on the information and communication elements already included in the Application form, a new approval of the MA/JS is not required. However, it is advisable that the Beneficiaries consult the Joint Secretariat Communication officer regarding the content of the project Communication Plan.

The Communication Plan should highlight the general objectives of the project, the respective target groups, the specific activities and tools that will be used during the implementation of the project, the expected indicators of achievement aimed by the plan, as well as the human and financial resources envisaged for the implementation of the above mentioned plan.

For Beneficiary's convenience, the *Annex 9* shows the template to be used for the presentation of the Communication plan.

When developing the communication plan, the Beneficiaries should take account of the following:

- Methods of communication selected and messages given should be compatible with prevailing social or religious norms in the place where the communication activity is carried out;
- Activities should respect the local environment;
- In all communication activities, the local language(s) of the target groups should be used as much as possible.

In any event, the resources (human, financial, etc.) needed for implementation of specific information and publicity activities should be carefully assessed during the design of the Communication Plan. The activities should be timely planned and executed. For more information refer to *Annex 10*.

Page 88 of 91

In the final PPR, the Beneficiaries should include detailed information on the execution of all activities and indicators set up in the Communication plan.

After completion of the project, if the operation co-financed by the Interreg-IPA CBC Republic of Bulgaria- Republic of North Macedonia Programme (CCI number 2014TC16I5CB006), continues to be managed by the same organization (Beneficiary of the Programme) the following two options are recommended:

- if the operation has no other phases, six months after the project has finished no EU/or Programme symbol can be used with any communication action, related to the respective project/operation (with exception of a commemorative plaque);
- if the operation has other phases, which are not co-financed by the Interreg-IPA CBC Republic of Bulgaria- Republic of North Macedonia Programme (CCI number 2014TC16I5CB006), in the information and communication materials the following sentence could be included:

"The initial phase <dates> of this project/operation was supported by the Interreg-IPA CBC Republic of Bulgaria- Republic of North Macedonia Programme (CCI number 2014TC16I5CB006)".

11. Project Closure

NB!

The project closing process starts with submission of the Final PPR and the Final Request for Payment. The LP has to include all expenditures related to the last reporting period, and if relevant the expenditure of the project partners not submitted in the previous reporting periods.

In case of final payment, the expenditures are eligible if they are carried out during the respective reporting period and are paid no later than 45 calendar days after the end date of the implementation period of the operation. Expenditures which are not carried out during the respective reporting period could be if a necessary justification is provided.

While project closing, the JS conducts Final visit to the project, approves the Final PPR and checks if all the activities are fulfilled according to the approved Application form, and all the requirements arising of the Subsidy Contract (e.g. the project has been fully implemented by carrying out the planned activities, the planned outputs and results and the project is realized in due time, etc.)

In case the project is completed and the Final PPR is approved by the JS, the MA proceeds with the financial closing of the project in order to calculate the amount of the final IPA II and national co-financing contribution to be reimbursed to the LP. After approval of the final payment to the LP, the project is considered closed.

Project closing can not be initiated in case other processes related to the project are not closed such as irregularity and recovery procedures. In those cases the final payment to the Project is suspended until the closing of other processes.

11.1. Retention of project documents

Interreg - IPA CBC

PROJECT IMPLEMENTATION MANUAL

Version 4 / March 2022

Page 89 of 91

NB! The LP and all partners are obliged to retain for audit purposes all files, documents and data about the project for a period of 5 (five) years after the date of the notification by the MA for verified amounts under the request for final payment.

The following documents have to be retained as the project's audit trail:

No.	Document	Lead Partner	Project Partner
1.	- Approved Application Form	– original	- сору
2.	 Partnership Agreement (and its amendments) 	- original	- original
3.	- Subsidy Contract	- original	- Not relevant
4.	- Amendments of the Subsidy Contract	– original	- only if relevant
5.	- Project Progress Reports	- original	- Not relevant
6.	- Request for Payment	- original	- Not relevant
7.	- Certificate on validation of expenditure	- original	- original
8.	 Each invoice and accounting document of probative value related to project expenditure (originals to be retained at the premises of the project partner concerned) 	 only the LP's invoices in original 	 only PP's invoices in original
9.	 All supporting documents related to project expenditure (e.g. bank statements, public procurement documents, etc.) to be retained at the premises of the project partner concerned 	 only the supporting documents of the LP in original 	 only the supporting documents of the PP in original
10.	 All project deliverables (materials produced during the project period) 	 only the project deliverables of the LP in original 	 only the project deliverables of the PP in original
11.	 If relevant, documentation related to on-the- spot checks of the controllers (to be retained at the premises of the project partner concerned) 	 only LP's on the spot check documentation in original 	 only PP's on the spot check documentation in original
12.	 If relevant, documentation of monitoring visits of the JS 	 only LP's on-the- spot check documentation in original 	 only PP's on-the-spot check documentation in original
13.	- If relevant, audit reports	 All audit reports, LP audit report in original, all other 	- Not relevant



Version 4 / March 2022

Page 90 of 91

No.	Document	Lead Partner	Project Partner
		reports - as a copy.	
14.	 Other official correspondation (including for online events) 	- original	- only if relevant

11.2. Sustainability of the project

The LP and all project partners have the obligation to ensure the sustainability of the operation results in terms of preserving its conditions and ownership for not less than **5 (five) years after completion of the implementation period of the project.**

11.3. Ownership of project results

Title, industrial, and intellectual property rights in the outputs of the project and the reports and other documents relating to it shall be ownership of the LP and PPs.

The LP should guarantee a widespread publicity of the results of the projects and make them available to the public.

The LP grants the MA the right to use the results of the operation as it deems fit, provided it does not breach their confidentiality obligations or intellectual and industrial property rights.



List of Annexes:

- Annex 1 Financial Identification Form
- Annex 2 Project Procurement Plan
- Annex 3 Project Progress Report
- Annex 3.1 Final Project Summary
- Annex 4 Request for First Level Control
- Annex 5 Invoice Report with the attached Financial Report
- Annex 6 Request for Payment
- Annex 7 Appeal Declaration
- Annex 8 Request for Contract Modification
- Annex 8.1 Declaration of Withdrawal of PP
- Annex 8.2 Budget modification table
- Annex 9 Communication Plan template
- Annex 10 Communication and Visibility Guidelines
- Annex 11 Declaration on VAT status
- Annex 12 Declaration for lack of double funding and revenue of the project
- Annex 13 Request for derogation to the rule of origin
- Annex 14.1 Tender dossiers for Single tenders
- Annex 14.1.1 Tender dossiers for Single tenders for service
- Annex 14.1.2 Tender dossiers for Single tenders for supply
- Annex 14.1.3 Tender dossiers for Single tenders for works
- Annex 14.2 Practical advices in public procurement
- Annex 15 User manual for the beneficiary portal
- Annex 16 Declaration of Staff employment
- Annex 17 Time sheet